BMJ Open Effectiveness and cost-effectiveness of personalised dietary advice aiming at increasing protein intake on physical functioning in community-dwelling older adults with lower habitual protein intake: rationale and design of the PROMISS randomised controlled trial

> Ilse Reinders , ¹ Hanneke A H Wijnhoven, ¹ Satu K Jyväkorpi, ^{2,3} Merja H Suominen, ^{2,3} Riikka Niskanen, ^{2,3} Judith E Bosmans, ¹ Ingeborg A Brouwer, ¹ Kristien S Fluitman, ^{4,5} Michel C A Klein, ⁶ Lothar D Kuijper, ¹ Laura M van der Lubbe, Margreet R Olthof, Kaisu H Pitkälä, Rachel Vijlbrief, Rachel Vijlbrief, Mariolein Visser¹

To cite: Reinders I, Wijnhoven HAH, Jyväkorpi SK, et al. Effectiveness and costeffectiveness of personalised dietary advice aiming at increasing protein intake on physical functioning in community-dwelling older adults with lower habitual protein intake: rationale and design of the PROMISS randomised controlled trial. BMJ Open 2020;10:e040637. doi:10.1136/ bmjopen-2020-040637

Prepublication history and additional material for this paper are available online. To view these files, please visit the journal online (http://dx.doi. org/10.1136/bmjopen-2020-040637).

Received 18 May 2020 Revised 18 September 2020 Accepted 20 October 2020



Check for updates

@ Author(s) (or their employer(s)) 2020. Re-use permitted under CC BY. Published by BMJ.

For numbered affiliations see end of article.

Correspondence to

Dr Ilse Reinders: ilse.reinders@vu.nl

ABSTRACT

Introduction Short-term metabolic and observational studies suggest that protein intake above the recommended dietary allowance of 0.83 g/kg body weight (BW)/day may support preservation of lean body mass and physical function in old age, but evidence from randomised controlled trials is inconclusive.

Methods and analysis The PRevention Of Malnutrition In Senior Subjects in the EU (PROMISS) trial examines the effect of personalised dietary advice aiming at increasing protein intake with or without advice regarding timing of protein intake to close proximity of usual physical activity, on change in physical functioning after 6 months among community-dwelling older adults (≥65 years) with a habitual protein intake of <1.0 g/kg adjusted (a)BW/day. Participants (n=264) will be recruited in Finland and the Netherlands, and will be randomised into three groups; two intervention groups and one control group. Intervention group 1 (n=88) receives personalised dietary advice and protein-enriched food products in order to increase their protein intake to at least 1.2 g/kg aBW/day. Intervention group 2 (n=88) receives the same advice as described for intervention group 1, and in addition advice to consume 7.5-10 g protein through protein-(en)rich(ed) foods within half an hour after performing usual physical activity. The control group (n=88) receives no intervention. All participants will be invited to attend lectures not related to health. The primary outcome is a 6-month change in physical functioning measured by change in walk time using a 400 m walk test. Secondary outcomes are: 6-month change in the Short Physical Performance Battery score, muscle strength, body composition, self-reported mobility limitations, quality of life, incidence of frailty, incidence of sarcopenia risk and incidence of malnutrition. We also investigate costeffectiveness by change in healthcare costs.

Strengths and limitations of this study

- ► This large randomised controlled trial addresses a key question whether dietary advice to increase protein intake to ≥1.2 g/kg adjusted body weight (aBW)/day is beneficial for physical functioning in community-dwelling older adults.
- This trial will also examine the additional effect of the timing of protein intake in close proximity of usual physical activity on change in physical functioning.
- Participants included had a habitual protein intake of <1.0 g/kg aBW/day.
- The lack of blinding of the study participants and nutritionists who also collect data on all outcome measures is a limitation of the study design.
- Another limitation of this study is that the biological value of the total protein intake (ie, type of amino acids) is unknown.

Discussion The PROMISS trial will provide evidence whether increasing protein intake, and additionally optimising the timing of protein intake, has a positive effect on the course of physical functioning after 6 months among community-dwelling older adults with a habitual protein intake of <1.0 g/kg aBW/day.

Ethics and dissemination The study has been approved by the Ethics Committee of the Helsinki University Central Hospital, Finland (ID of the approval: HUS/1530/2018) and The Medical Ethical Committee of the Amsterdam UMC, location VUmc, Amsterdam, the Netherlands (ID of the approval: 2018.399). All participants provided written informed consent prior to being enrolled onto the study. Results will be submitted for publication in peer-reviewed



journals and will be made available to stakeholders (ie, older adults, healthcare professionals and industry).

Trial registration number Clinical Trials.gov Registry (NCT03712306).

INTRODUCTION

There is an ongoing debate on whether or not older adults should be recommended a protein intake above the current recommended daily allowance (RDA) established by the European Food Safety Authority (EFSA) of 0.83 g/kg body weight (BW)/day for adults. International panels of geriatricians, nutritional experts and scientists have proposed at least 1.0–1.2g protein/kg BW/day for healthy older adults in order to maintain and regain muscle mass, strength and function. ²³

The proposed increase of the RDA for older adults is merely based on results from short-term metabolic and epidemiological studies. Several metabolic studies showed that older adults (≥65 years) have a lower muscle protein synthesis (MPS) following protein intake compared with younger adults, ⁴⁻⁶ and that higher protein intake enhances MPS in older adults when compared with lower protein intake (1.2 g/kg BW/day vs 0.8 g/kg BW/day, or $\geq 30 \,\mathrm{g/day}$ vs 15 $\,\mathrm{g/day}^8$). In addition, the anabolic threshold (ie, optimal dose of dietary protein in a meal that stimulates MPS) is 70% higher in older compared with younger adults. Epidemiological studies have shown that higher dietary protein intake in older adults, defined as >0.9 g/kg BW/day⁹ or >1.0 g/kg BW/day¹⁰⁻¹² is associated with lower risk of weight loss, 11 better disability trajectories, ¹² less loss of lean mass ⁹ or lower risk of developing functional impairments.¹⁰

Despite the evidence from metabolic and epidemiological studies, causal evidence to support beneficial effects of protein intake at or above 1.0 g/kg BW/day based on randomised controlled trials (RCTs) is not conclusive. One systematic review showed no beneficial effect of increasing protein intake on lean body mass, muscle cross-sectional area, muscle strength or physical performance. 13 Of the 36 studies included in the systematic review, 26 studies presented mean habitual protein intake of the study participants which ranged between 0.78 and 1.5 g/kg BW/day, with only one study below the protein RDA of 0.8 g/kg BW/day. 13 The relatively high mean habitual protein intake may explain the absence of a beneficial effect of additional protein. Another explanation may be that the amount of protein provided might not have been sufficient to augment MPS. That is, a protein intake of 25-30g is required to stimulate MPS and maintain muscle mass, 14 15 though the amounts provided varied between 10 g/day (3 days/ week) and total intake of 125 g/day or were not reported. Of the trials published after the systematic review, Park et al showed that intake of 1.5 g/kg BW/day for 12 weeks resulted in higher muscle mass and improved gait speed compared with intake of 0.8 g/kg BW/day in undernourished prefrail and frail older adults. 16 Ten Haaf et al showed a positive effect of increasing protein intake for

12 weeks on lean body mass in active older adults with a habitual protein intake of <1.0 g/kg BW/day. 17 Beelen et al found no effects of protein supplementation on physical performance among older adults after hospital discharge, ¹⁸ however, baseline protein intake was already 1.0 g/kg BW/day in the control group and 1.5 g/kg BW/ day in the intervention group. Finally, Bhasin et al showed no beneficial effects other than a decrease in fat mass after a controlled diet with 1.3 g/kg BW/day of protein for 6 months compared with a control diet consisting of 0.8 g protein/kg BW/day¹⁹ among functionally limited community-dwelling men aged ≥65 years. However, mean body mass index (BMI) of the participants was quite high (30.3 kg/m²), which may have resulted in an overestimation of baseline protein requirements. Based on inconsistent findings, more RCTs in older adults with lower habitual protein intake are needed to determine the potential effect of increasing protein intake on physical functioning outcomes.

Previous studies among older adults showed that protein supplementation in combination with resistance exercise has more beneficial effects on body composition, muscle strength and physical function compared with resistance exercise alone. ^{20–26} The underlying hypothesis is that protein supplementation augments the adaptive response of skeletal muscle to resistance exercise. In addition, there is evidence that timing of protein intake in close proximity of physical activity stimulated MPS to greater extent than when timed at other hours during the day. ²⁷ To our knowledge, there are no RCTs investigating the effect of timing protein intake in close proximity of physical activities on physical functioning.

The PRevention Of Malnutrition In Senior Subjects in the EU (PROMISS) trial is designed to fill in some of the current knowledge gaps on the optimal amount of dietary protein in older community-dwelling adults and timing of protein intake in relation to physical activity. Its primary objective is to examine the effectiveness of personalised dietary advice aiming at increasing protein intake to at least 1.2 g/kg adjusted (a)BW/day on change in physical functioning after 6 months measured by change in walk time using a 400 m walk test among community-dwelling older adults with a habitual protein intake of <1.0 g/ kg aBW/day. Additionally, it examines the combined effect of personalised dietary advice aiming at increasing protein intake to at least 1.2 g/kg aBW/day and advice aiming at optimising the timing of protein intake in close proximity of usual physical activity. The secondary objectives are to examine the effectiveness of personalised dietary advice aiming at increasing protein intake to at least 1.2 g/kg adjusted on 6-month changes in physical functioning measured by the Short Physical Performance Battery (SPPB) score, muscle strength, body composition, self-reported mobility limitations, quality of life (QoL), incidence of frailty, incidence of sarcopenia risk, and incidence of malnutrition and change in healthcare costs.

In three ancillary studies the following additional objectives are addressed; (1) the effect of using persuasive



technology on adherence to personalised dietary advice aiming at increasing protein to at least 1.2 g/kg aBW/day, (2) the effect of personalised dietary advice aiming at increasing protein intake to at least 1.2 g/kg aBW/day on the oral and gut microbiota composition, and (3) the effect of personalised dietary advice aiming at increasing protein intake to at least 1.2 g/kg aBW/day on central neural responses to food-cues in brain areas of interest.

METHODS AND ANALYSIS

Study design

The PROMISS trial is a multicentre RCT designed to examine the effectiveness of personalised dietary advice aiming at increasing protein intake and advice on optimising the timing of protein intake in close proximity of usual physical activity on change in physical functioning after 6 months. Participants will be randomised into three groups: one control group (no intervention); intervention group 1 receiving personalised dietary advice aiming at increasing protein intake to at least 1.2 g/kg aBW/day; and intervention group 2 receiving personalised dietary advice aiming at increasing protein intake to at least 1.2 g/kg aBW/day, including personalised advice to optimise the timing of protein intake in close proximity of usual physical activity.

Eligibility criteria

The eligibility criteria are proposed to include a study group of community-dwelling older adults (65+ years) with a habitual protein intake <1.0 g/kg aBW/day. Inclusion and exclusion criteria are listed in box 1, and some are described in more detail below.

Older adults with a BMI of $<18.5 \,\mathrm{kg/m^2}$ will be excluded, because these participants are likely to be undernourished²⁸ and should preferably receive general nutritional care that is not provided in this trial. Those with a BMI of >32.0 kg/m² will be also excluded, because a high BMI (>30.0 kg/m²) is associated with poorer physical function²⁹ and disability³⁰ in old age, and intentional weight loss by lifestyle interventions leads to a reduced mortality risk.³¹ In light of this evidence, older adults with a BMI >32.0 kg/ m² should preferably be advised to lose weight, which is not the aim of the present study and may interfere with the study objective. Because participants of intervention group 2 will be advised to consume protein-rich foods in close proximity of usual physical activity, older adults who are bedridden, wheelchair users or do not go outside will be excluded from the trial. Older adults with a diagnosis of severe kidney disease (ie, treatment of a nephrologist and/or protein-restricted diet, self-reported) will also be excluded as they should be advised to limit their protein intake.2 32-34 Older adults with a low cognitive status (Mini-Mental State Examination (MMSE) score $\leq 20^{35}$) will be excluded, as participants should be able to understand and follow dietary advice if randomised to one of the intervention groups.

Box 1 Eligibility criteria for participation of the PROMISS trial

Inclusion criteria

- Community dwelling.
- Age ≥65 years.
- ► Habitual protein intake <1.0 g protein/kg aBW/day.
- BMI ≥18.5 kg/m² and ≤32.0 kg/m² (based on measured weight and height).
- Ability to walk 400 m within 15 min, without the use of a walker and no rest longer than 60 s.

Exclusion criteria

- Inability or unwillingness to provide informed consent.
- Not able to eat independently (self-reported).
- Not able to speak, write and read the local language (Finnish or Dutch).
- Current participation in supervised behavioural or lifestyle intervention that intervenes with the PROMISS trial.
- ▶ Not able to visit the research site in the next 6 months.
- Bedridden, wheelchair users or always being inside.
- Diagnosis of severe kidney disease (self-reported).
- Parkinson's disease (self-reported).
- Diagnosis of type I diabetes mellitus (self-reported).
- Diagnosis of type II diabetes mellitus and requiring use of insulin started within 6 months (self-reported).
- Current treatment of cancer (with the exception of basal cell carcinoma).
- Vegan diet.
- Severe allergies to certain food product (peanut, gluten).
- ► Diagnosis of an eating disorder (self-reported).
- ► Purposefully lost/gained >3 kg in the past 3 months.
- Heart problems in the past 3 months, defined as heart attack, angioplasty, heart surgery, stroke, severe shortness of breath during physical activity (self-reported).
- Alcohol abuse during past 6 months, defined as the AUDIT-C score ≥3.90
- Low cognitive status, defined as the MMSE score ≤20.35

aBW, adjusted body weight; AUDIT-C, Alcohol Use Disorders Identification Test-Concise; BMI, body mass index; MMSE, Mini-Mental State Examination; PROMISS. PRevention Of Malnutrition In Senior Subjects in the EU.

Calculation of protein intake using aBW

To calculate habitual protein intake in g/kg aBW/ day for all (potential) participants and recommended protein intake (participants in the two intervention groups), we apply aBW depending on participants' age and BMI. We use aBW because underweight persons require extra protein to build muscle tissue, while in overweight persons, much 'extra weight' is adipose tissue. Protein intake in g/kg aBW/day is based on selfreported BW during screening and afterwards based on measured BW during the baseline assessment, which is further used throughout the study. For those with a BMI $>25.0-32.0 \,\mathrm{kg/m^2}$ (age $\le 70 \,\mathrm{years}$) or $>27.0-32.0 \,\mathrm{kg/m^2}$ (age >70 years), we apply aBW corresponding to a BMI of, respectively, 25.0 or 27.0 kg/m². For those with a BMI $>18.5-<22.0 \text{ kg/m}^2 \text{ (age } >70 \text{ years)}$, we apply aBW corresponding to a BMI of, respectively, 18.5 or 22.0 kg/m².³⁶

For the recommended protein intake, we apply aBW which is based on baseline measured BW.

Recruitment and screening

Two hundred and sixty-four community-dwelling adults aged 65 years and older will be recruited at two study sites (metropolitan area of Finland including Helsinki, Espoo, Vantaa, Kauniainen, and Amsterdam, the Netherlands). The recruitment strategy includes mass mailing using addresses obtained from a random sample of the Finnish Population Registry (in Finland only), newspaper advertisements, media coverage, lectures, oral presentations to the target group, informing professionals working with older adults and flyers which will be distributed at locations where many community-dwelling older adults visit.

Older adults who are interested in participating will be asked to contact the local PROMISS research team (by phone or by email). Thereafter, screening by phone takes place, only when verbal informed consent is given, in which the majority of the eligibility criteria will be assessed along with an explanation of the study. Only those with a lower habitual protein intake (<1.0 g/kg aBW/day) will be invited for the first clinic visit. Assessment of habitual protein intake will be estimated in two steps: (1) initial screening by phone; (2) a full dietary assessment based on a combination of three food diaries and three 24-hour dietary recalls to confirm lower habitual protein intake. Step 1, the initial screening is performed by phone using the Protein Screener 55+ (Pro55+, available for use in English, Finnish and Dutch: see www.proteinscreener. nl/#/). This screening tool was specifically developed and validated for this purpose.³⁷ The screening results in a probability score (0%-100%) of having a protein intake below 1.0 g/kg aBW/day. At a probability of >30%, sensitivity and specificity are optimally balanced.³⁷ In the PROMISS trial we select persons with a probability score varying between >15% (when initial response rates to recruitment strategies are low) and >30% (when initial response rates are high), for the second step of assessing habitual protein intake. Those who fulfil the eligibility criteria receive further information on the study and a food diary with a booklet with pictures of portion sizes by post to support the 24-hour dietary recalls. After a minimum of 1 week of consideration, the research staff contacts the older adults, and among those who are still willing to participate the full dietary assessment will take place (step 2). These potential participants will be asked to keep track of their dietary intake by filling out the provided food diary for 3 consecutive days (3weekdays; or 2 weekdays and 1 weekend day). The booklet with pictures of portion sizes that they received earlier will help them accurately fill out the diary. Each day after, they will be called by a nutritionist to go through their food diary of the day before (24-hour dietary recall). Potential participants are asked whether these days are representative for their habitual diet. In case one of the 3 days is not representative, mean protein intake is based on 2 instead of 3 days. In case of more than 1 non-representative

day, the person will be excluded. The food intake data based on the 24-hour dietary recall will be entered into the program 'Fineli' for the Finnish data³⁸ and into the program 'Eetmeter' of the Dutch Nutrition Center using an extended version of the Dutch Food Composition Table of 2016 for the Dutch data³⁹ to calculate intake of macronutrients and micronutrients (vitamin D and vitamin B_{12}). Participants with an actual protein intake $\geq 1.0 \, \mathrm{g/kg}$ aBW/day (based on self-reported BW) will be excluded.

Potential participants with a mean habitual protein intake <1.0 g/kg aBW/day (based on the three 24-hour dietary recalls) will be invited for the clinic visit, where final eligibility criteria will be assessed; MMSE >20, ability to walk 400 m within 15 min (the use of a cane is allowed, but without the use of a walker and no rest longer than 60 s), and BMI of \geq 18.5 kg/m² and \leq 32.0 kg/m² based on measured BW and body height. When all eligibility criteria are met, participants are included in the PROMISS trial.

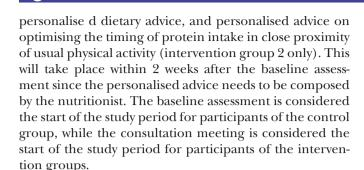
Randomisation, allocation and masking

Randomisation by means of a stratified block randomisation procedure will be performed by an independent statistician. Participants will be allocated in a 1:1:1 ratio to the three groups. The size of the randomisation blocks is three. Participants will be stratified according to their baseline habitual protein intake (<0.9 or 0.9-1.0 g/kg aBW/day) and sex to ensure homogeneous distribution of baseline habitual protein intake and sex in the three groups across the two recruitment sites, because there may be a different intervention effect by baseline habitual protein or sex. In case couples are eligible, we will allocate them to the same intervention group to limit interference between intervention groups. We will randomly select on which partner the randomisation for the intervention group is based. Any resulting unbalance in the number of subjects per treatment arm will be corrected in the randomisation of the next block. Due to the nature of the study, researchers, nutritionists and participants are not blinded to the study group.

Study timeline

The first clinic visit starts with written informed consent, and when participants are eligible, the baseline assessment will be performed. The baseline assessment consists of questionnaires (frailty status, risk of sarcopenia, self-reported mobility limitations, QoL and healthcare costs) and measurements (physical function, muscle strength and body composition). See below 'primary and secondary outcomes' and 'other measures' for details on these assessments. An accelerometer will be attached to measure physical activity for 7 subsequent days.

After the baseline assessment, participants will be randomised to one of the three study groups done by the nutritionists and they will inform the participants in which group they are allocated to. Participants randomised to one of the two intervention groups will be invited for a consultation meeting at the clinic to receive their



One week prior to the 3-month follow-up visit, dietary intake will be assessed again by means of a combination of three food diaries and three 24-hour dietary recalls. The 3-month follow-up visit will take place at the clinic and includes measurement of BW, assessment of self-reported mobility limitations, risk of sarcopenia, OoL, healthcare costs and the accelerometer will be attached to measure physical activity for 7 subsequent days.

One week prior to the 6-month follow-up visit (final measurement), dietary intake will again be assessed by means of a combination of three food diaries and three 24-hour dietary recalls, which allows us to determine compliance to the dietary advice. The 6-month follow-up visit at the clinic includes all measurements performed during the baseline visit and the accelerometer is attached again to measure physical activity for the next 7 days. Finally, among participants of the intervention groups only, several questions regarding the appreciation and adherence of the intervention and participants' intention to follow the dietary advice in the future will be asked in order to perform a process-evaluation. Figure 1 shows the study timeline and table 1 provides an overview of all measurements.

Intervention

Participants in the intervention group 1 will receive a personalised dietary advice face-to-face by nutritionists dedicated to this study aiming at increasing their protein intake to at least 1.2 g/kg aBW/day (without increasing total daily energy intake), based on their habitual dietary characteristics (based on three 24-hour recalls), protein intake and measured BW assessed at baseline. Participants will be asked if they usually prepare the main meal; whether they eat the meal at a for example, community home; whether they consume ready-to-eat meals; whether they use meal services; and if they eat at family or friends' home. All their answers will be incorporated in the personalised dietary advice. Participants will receive written dietary advice accompanied by a verbal explanation from the nutritionist. Participants can contact the nutritionist at any time by mail or phone in case any question arises. The advice includes the use of regular protein-rich food products and protein-enriched food products provided by the research team, and will be based on personal dietary preferences. Protein-enriched food products that can be incorporated within the regular diet include protein bars, cereals, puddings, coconut water and whey powder, which will be freely provided and shipped to participants' home.

Those products can be incorporated in the dietary advice as they can make it easier to increase protein intake due to their high-protein content.

Participants receive guidelines on how to incorporate the protein-enriched food products within their diet. The dietary advice will also incorporate the advice to consume at least one daily meal consisting of ≥35g protein, as studies have shown that this amount increases MPS in older adults. $^{40-42}$

Participants in intervention group 2 will receive the same dietary advice as intervention group 1, and the personalised advice to consume at least 7.5–10 g protein through protein-(en)rich(ed) food products within half an hour after performing usual physical activity as this may enhance resistance exercise-induced MPS.²⁷ One RCT among older adults has shown that protein supplementation in combination with resistance exercise had beneficial effects on, for example, muscle mass and function, but no differences in effect were found between protein consumption pre-resistance versus post-resistance exercise. 43 We therefore recommend protein intake after physical activity as this is a uniform and more feasible advice compared with 'in close proximity of', and might also result in less stomach discomfort as compared with protein consumption prior to physical activity. Usual physical activity is defined as either physical exercise (eg, biking, swimming, tennis) or the most intensive activities of daily living when the participant does not engage in physical exercise (eg, gardening, housekeeping, doing groceries) for a minimum of 30 min. The advice is linked to most extensive or longest physical activity. Participants are instructed not to become more or less physically active but merely to shift their physical activity or protein intake moment.

During the intervention period, nutritionists will plan follow-up phone calls in consultation with the participants during week 2, week 4, week 8, week 16 and week 20 to ask if they have understood the advice and are able to adhere to the advice. In addition, any issues related to the use of protein-enriched food product can be discussed (intervention groups only). If necessary, changes in the dietary advice will be made, for example when weight change >2 kg has occurred (based on self-assessment). Participants allocated to the control group do not receive any intervention, but are contacted on similar time points as the intervention groups to ask how they are doing.

All participants are invited to a minimum of one organised lecture on non-health-related themes and other social events during the trial in order to stimulate their commitment to the trial. Separate lectures/events (with the same topic) are organised for the intervention groups and the control group to prevent interference between intervention arms. Participants can freely attend those lectures and all travel costs will be reimbursed.

Compliance

We will collect dietary intake prior to the 3-month follow-up visit (by means of the combination of three food

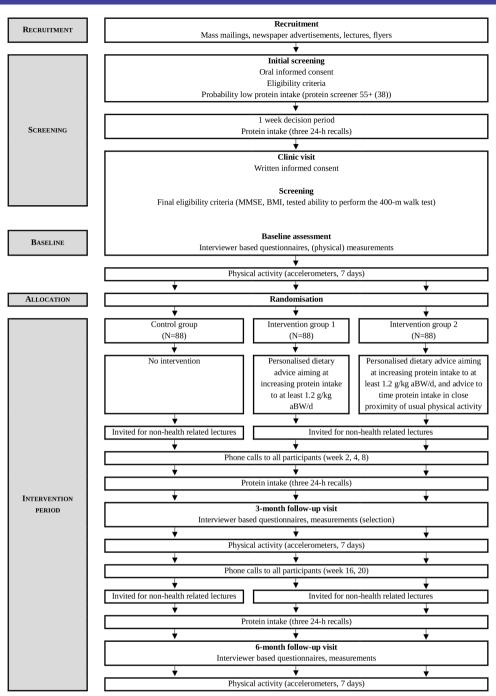


Figure 1 Study timeline of the PROMISS trial. aBW, adjusted body weight; BMI, body mass index; MMSE, Mini-Mental State Examination; PROMISS, PRevention Of Malnutrition In Senior Subjects in the EU.

diaries and three 24-hour dietary recalls) to assess compliance to the dietary advice. This information allows the nutritionists to provide additional advice—if needed—for participants in the intervention groups, which will be provided during the 3-month follow-up visit. Dietary intake will again be assessed at follow-up and compliance to the dietary advice will be determined.

Intervention fidelity

To ensure good adherence to the intervention protocols at both study sites, all personnel working for the trial have undergone extensive training. The nutritionists will follow written standardised operational procedures to develop and provide the personalised dietary advice (with or without additional advice to consume protein within half an hour after usual physical activity). Four times during the conduct of the trial, the nutritionists from one site will visit the other site to attend assessments, and potentially notice and correct differences in order to ensure identical execution of the trial at both sites. In addition, monthly Skype meetings will be held between all staff involved in the execution of the trial at both sites to solve any potential day-to-day issues in a standardised



Table 1 Measurements and time of measurements in the PROMISS trial

				Timeline		
		Screening (phone)	Screening visit (prior baseline)	Baseline visit	3-month FU visit	6-month
Topic	Specific variables					
Oral informed consent (phone)		V				
Screening questionnaire (phone)	Sex, age, self-reported weight, height, eligibility criteria	•				
Protein intake	Pro55+ screening ³⁷ (phone)	✓				
Protein intake	Combination of three food diaries and three 24-hour dietary recalls		V		V	~
Written informed consent			✓			
Cognitive function	MMSE ³⁵		✓			
Physical functioning	400 m walk test ^{44 45}		✓			~
Antropometrics	Measured body height		V			
Antropometrics	Measured body weight		✓		~	V
Demographic	Education, household			V		
General characteristics	Perceived health, smoking status			V		V
Body composition	Bioelectrical impedance			V		V
Body composition	Air displacement plethysmography (Dutch site only)			✓		~
Physical functioning	SPPB ⁴⁹			V		V
Muscle strength	Hand grip strength			V		V
Muscle strength	Leg extension strength			V		V
Self-reported mobility limitations	Ability to walk 400 m and climb one flight of stairs			✓	✓	~
Risk of sarcopenia	SARC-F Questionnaire ⁶⁶			V	V	V
Malnutrition	BMI <22.0 kg/m² or unintentional weight loss >5% in the last 6 months			V		~
Frailty	Frailty Fried Frailty Index ⁶⁴			V		V
Quality of Life	EuroQol 5D ⁶³			V	~	V
Healthcare costs	RUD ⁶⁷			V	V	V
Appetite	SNAQ-Appetite ⁶⁸			V		V
Physical activity	Accelerometers			V	V	V
Process evaluation						V
Persuasive technology study						
Communication style preferences	Personality traits form			V		
Usage data of technology	Practical experiences, interaction data of technology (number of notifications, openings, registered food intake, games)				V	V
Attitude towards technology	Questionnaire					~
Microbiota study						
Oral health	Questionnaire			V		V
Oral microbiota	Tongue swab (16S rRNA sequencing)			V		V
Gut microbiota	Fresh frozen faecal sample (16S rRNA sequencing)			V		~

Table 1 Continued						
		Timeline				
		Screening (phone)	Screening visit (prior baseline)	Baseline visit	3-month FU visit	6-month FU visit
fMRI study						
Oral microbiota	Fasted unstimulated salivary sample sequencing)	e (16S rRNA		V		V
Nutritional and microbial markers	Blood sample			V		V
Appetite	VAS scores of appetite and central neural responses to food-cues measured by fMRI scan			V		~

BMI, body mass index; fMRI, functional MRI; FU, follow-up; MMSE, Mini-Mental State Examination; rRNA, ribosomal RNA; RUD, Resource Utilisation in Dementia; SNAQ, Simplified Nutritional Appetite Questionnaire; SPPB, Short Physical Performance Battery; VAS, Visual Analogue Scale.

way. Furthermore, identical participant brochures and other printed materials have been developed and translated to Dutch and Finnish language.

Outcomes

Primary outcome

The primary outcome of the PROMISS trial is a 6-month change in physical functioning measured by change in walk time using a 400 m walk test (Long Distance Corridor Walk). 44 45 This test is predictive for higher risk of mortality, incident cardiovascular disease, and mobility limitation and disability. 46 One advantage of this continuous outcome is that it enables discrimination between categories of risk among participants, 47 and it is less prone to a ceiling effect as compared with other functional outcome measures (eg, SPPB).⁴⁸ The course for the 400 m test is 20 m long and marked by a traffic cone and tape line at the beginning and end. For all participants, the test will begin with a mandatory 40 m walk (warm-up) at their usual pace. Thereafter, the 400 m test starts with the feet behind and just touching the starting line and ends after 10 complete rounds when one foot is behind the end line. For the 400 m test, older adults will be instructed to walk as fast as possible at a pace they can maintain for 400 m. Standardised encouragement will be given each lap, including the number of laps remaining. At the 6-month follow-up visit, older adults are allowed to use a cane, can take a rest as needed (but no rest longer than 60s) and there will be a time limit of 17min. Time will be recorded to the nearest second.

Secondary outcomes

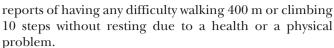
The secondary outcomes are changes in physical performance, muscle strength, body composition, self-reported mobility limitations, QoL, incidence of frailty, incidence of sarcopenia risk and incidence of malnutrition. We will also investigate change in healthcare costs.

Physical performance will be assessed by means of the SPPB. ⁴⁹ The SPPB assesses lower extremity function which consists of three timed tests: repeated (five times) chair stand test, 4-metre walk test and three standing balance tests (ability to stand with the feet together in the side-by-side, semitandem and tandem positions). The total score ranges from 0 to 12. A higher score indicates better physical functioning.

Muscle strength will be determined by hand grip strength (kg). Hand grip strength is an indicator of overall muscle strength⁵⁰ and a higher hand grip strength is associated with decreased risk of physical disabilities⁵¹ and all-cause mortality in old age.^{51 52} Maximum grip strength will be measured three times at each hand during baseline and 6-month follow-up visit. We will use a digital dynamometer (Saehan Digital Handheld Dynamometer) adjusted for hand size. Participants will be measured in an upright sitting position with the forearms supported by the armrest of a chair according to a standardised protocol.⁵³ The mean of the maximum score of left and right hand will be used for analyses. Muscle strength will also be determined by leg extension strength (N). A higher leg extension strength is associated with decreased risk of mobility disability 54 55 and lower risk of early mortality. 56-58 Leg extension strength will be assessed using a chair designed to measure leg extension strength. 59 Maximum leg extension strength will be measured three times for each leg during baseline and 6-month follow-up visit. The mean of the maximum score of left and right leg will be used for analyses.

Body composition will be estimated by means of bioelectrical impedance using the BodyStat 1500MDD device, using the Kyle equation to determine fat percentage (%), fat mass and fat-free mass ⁶⁰ and the Sergi equation to determine appendicular skeletal muscle mass (kg). Additionally, at the Dutch study site, body composition (fat free mass (kg), fat mass and fat percentage (%)) will be measured by air displacement plethysmography. Each of the study site of t

Self-reported mobility limitations will be assessed by means of a questionnaire; 'Because of your health, how much difficulty do you have walking 400 metre?' and 'Because of your health, how much difficulty do you have climbing 10 steps?' Participants will respond using a 5-level Likert scale: 'no difficulty', 'a little difficulty', 'some difficulty', 'a lot of difficulty' and 'unable to do the activity'. Mobility limitation is defined as two consecutive



QoL will be measured using the EuroQol 5D-5L Questionnaire. 63

Incident frailty will be assessed using the Fried criteria.⁶⁴ Participants will be considered 'frail' when three or more components are present. Those with no components will be considered 'robust', whereas those with one or two components will be considered 'prefrail'. The criteria include (1) self-reported unintentional weight loss (>4kg in past 6 months), (2) self-reported exhaustion (based on two questions from the Center for Epidemiologic Studies Depression Scale on exhaustion in the past week at baseline and follow-up: 'I felt that everything I did was an effort' and 'I could not get going'. Scores range from 1 'rarely or none of the time' to 4 'always or most of the time'. A score of 3 or 4 on either question indicates exhaustion,65 (3) weakness (grip strength in the lowest 20% of the whole study population based on the mean of the maximum scores, adjusted for gender and BMI), (4) slow walking speed (walk time on the 4m walk test in the slowest 20% of the whole study population, adjusted for gender and height), and (5) low physical activity (total counts per week based on the accelerometer data in the lowest 20% of physical activity for each gender). Incident frailty is considered deterioration of frailty status; that is, from robust at baseline to prefrail or frail at follow-up or from prefrail at baseline to frail at follow. Frail participants at baseline will be excluded from these analyses.

Incidence of sarcopenia risk will be assessed with the SARC-F Questionnaire 66; how much effort do you experience when (1) lifting and carrying a bag of 4.5 kilo, (2) walking across a room, (3) transferring from a chair or bed, (4) climbing a flight of 10 stairs and (5) how many times have you fallen in the past year. Answering option include no effort (0 points), a bit of effort (1 point) and a lot of effort (2 points), where a score equal to or greater than 4 is predictive of sarcopenia and poor outcomes. Participants with risk of sarcopenia at baseline will be excluded from these analyses.

Incidence of malnutrition will be defined as BMI <22.0 kg/m² or unintentional weight loss >5% in the last 6 months. Malnourished participants at baseline will be excluded from these analyses.

A modified version of the Resource Utilisation in Dementia Questionnaire⁶⁷ will be used to collect data on healthcare and social utilisation costs over the period 3 months prior to baseline, 3 months prior to the 3-month follow-up visit and 3 months prior to 6-month follow-up visit. Costs include costs of primary and secondary care, complementary care, informal care and home care.

Other measures

BW will be measured without shoes in underwear to the nearest 0.1 kg using a digital calibrated scale (Finland; SECA 877, the Netherlands; Marsden M-520). Body height will be measured to the nearest millimetre using a SECA

stadiometer for mobile height measurements (Finland; SECA 217, the Netherlands; SECA 214). Corrections will be made to adjust the measured BW for clothing, shoes or a cast (minus 1 kg for each element), and to adjust the measured body height for shoes (minus 1 cm). Change in BW and BMI at 3 months and 6 months will be calculated. As the personalised dietary advice is isocaloric, no significant difference in BW or BMI is expected. Physical activity will be objectively assessed by means of an accelerometer (Axivity, AX3) during 7 subsequent days after each clinic visit (baseline, 3-month follow-up visit and 6-month follow-up visit). The accelerometer will be attached by a nutritionist to the frontal part of the right thigh in the midpoint between iliac crest and patella bone when sitting down, with a surgical plaster. Participants can perform any physical activity as the accelerometer is water resistant. Appetite will be measured with Simplified Nutritional Appetite Ouestionnaire.⁶⁸ Dietary intake will be assessed by means of a combination of three food diaries and three 24-hour dietary recalls prior to the 3-month follow-up visit and the 6-month follow-up visit.

Sample size and statistical analyses

Sample size

The study is powered to detect a substantial meaningful change of 28s (SD=61s)⁶⁹ between the respective intervention groups and the control group on the primary outcome walk time on the 400m walk test, assuming a two-sided test at α =0.05 with a power of 0.8. For this, 75 participants per group are needed, which is 225 in total. Assuming a drop-out of 15% (which was reported in a comparable study of Bhasin et al, 19 the total number of study participants to be included in the study is n=264. Therefore, we aim to include a total of n=132 at each study site (n=44 per study group per study site).

Statistical analyses plan

Statistical reporting will be according to the Consolidated Standards of Reporting Trials standards.⁷⁰ The collected data at the two study sites will be pooled together at the Amsterdam site, with a variable indicating study site. All statistical analyses on primary and secondary outcome measures will be performed by an independent statistician blinded for group allocation. Baseline characteristics will be described (percentages, means±SDs) by study group.

The primary analyses will be based on the intention-totreat principle, that is, data from participants allocated to the intervention groups will be analysed as part of those groups, irrespectively of their level of adherence to the advice. Multiple imputation using Multivariate Imputation by Chained Equations will be used to impute missing cost and effect data. The continuous primary outcome (change in 400 m walk time) will be analysed using mixed model regression analyses with study site as random variable. We will adjust for baseline 400 m walk time as well as baseline protein intake (g/kg aBW/day) and sex (the stratification factors for randomisation). We will compare intervention effects of the respective intervention groups versus the control group. Effects will also be expressed in Cohen's d and the corresponding 95% CIs will be calculated, which allows comparison between intervention effect estimates between different outcome measures. The secondary outcomes and other measures will be analysed using mixed model regression analogously to the primary outcome. For binary secondary outcomes, generalised estimating equation models will be used. With regard to time-to-event analyses (incident sarcopenia risk and mobility limitations) Cox proportional hazard models will be used. Time-to-event is defined as the time of the start of the study period to the date of the first occurrence of the event (3-month follow-up visit or 6-month follow-up visit). Participants who do not meet these criteria will be censored at the latest time we had information available. We will perform subgroup analyses stratified by baseline protein intake (<0.9 or 0.9–1.0 g/kg aBW/day), sex and baseline 400 m time (based on median) for the primary and secondary outcomes.

Per-protocol analyses will also be conducted as a sensitivity analysis. Effect estimates for change in primary and secondary outcome measures will be calculated for participants from the intervention groups who reached the protein target of at least 1.2 g/kg aBW/day after both 3 and after 6 months (mean protein intake based on the three 24-hour dietary recalls) versus participants from the control group. Data will be analysed using SPSS (IBM SPSS Statistics, Version 26). A two-sided p value of 0.05 is considered statistically significant.

The cost-effectiveness analysis will be performed from a healthcare perspective. Total mean costs during the study will be related to physical functioning (the 400 m walk test) and change in quality-adjusted life-years based on the EuroQol 5D Questionnaire. Mixed model regression analyses will be used to estimate differences in the primary outcome of the respective intervention groups versus the control group. Linear regression analyses will be used to estimate differences in QoL (expressed as quality-adjusted life-years) and healthcare costs. Incremental cost-effectiveness ratios will be calculated by dividing the difference in costs by the difference in effects. Statistical uncertainty will be estimated using biascorrected accelerated bootstrapping (5000 replications) and will be presented using cost-effectiveness planes and cost-effectiveness acceptability curves.

Participants' safety

In case any (medical) questions arise during the screening or intervention period, participants can consult an independent medical doctor. All adverse events and serious adverse advents will be tracked by the nutritionists during the follow-up phone calls, 3-month follow-up visit and 6-month follow-up visit to assess their potential relationship to the intervention at both sites and will be documented in the final report. Adverse events will be reported within 7 days (death or life-threatening situations) or within 15 days (in case of other adverse events)

of first knowledge to The Medical Ethical Committee of the Amsterdam UMC, location VUmc (required for the Dutch site only).

Data quality assurance and data management

Research data will be collected at each site and each visit (baseline, 3-month follow-up visit and 6-month follow-up visit) using a standardised protocol with the same order of assessments, and entered two times in separate electronic datasets. When discrepancies between the datasets are found, the original questionnaire will be consulted. Questionnaire items and measurements will include the corresponding variable names to minimise errors in data entering. Finally, the two final electronic datasets (one from each site) containing all data will be pooled. A data catalogue and codebook will be developed.

Original questionnaires will be stored in a secure manner at each site in an area with limited access. All records that contain names (ie, informed consent forms) will be stored separately from study records identified by code number. All databases will be secured with passwordprotected access systems.

Patient and public involvement

The PROMISS RCT is designed by the Faculty of Science (VU Amsterdam, the Netherlands) and the Department of General Practice and Primary Health Care (University of Helsinki, Finland) (please see online supplemental appendix 1 for the PROMISS trial group), a collaboration of the EU Horizon 2020 PROMISS Project. Two medical and one ethical advisor are involved in the study. As part of the PROMISS project, we previously performed three pilot studies as a preparation of the long-term PROMISS randomised trial, of which one is published.⁷¹ We included the feedback of the participants in designing the long-term PROMISS randomised trial; participants enjoyed participating in the pilot studies and they liked the frequent contact with the nutritionist. We also tested which protein-enriched food products they preferred and included those products in the long-term PROMISS randomised trial which they liked the most. Older adults are not involved in recruitment of participants or conduct of the study. Results of this study will be disseminated to participants through sending them a lay abstract with the results and conclusions of the study. At the end of the study, each participant will receive a fact-sheet with personal results of dietary intake data, hand grip strength, body composition measures and BW. Participant burden of the pilot intervention was assessed using informal feedback from older adults participating in one of three pilot studies.

Ancillary studies

Within the PROMISS trial, three ancillary studies will be conducted: (1) persuasive technology study, (2) microbiota study and (3) functional MRI (fMRI) study.



Persuasive technology study

The primary aim of this study is to examine the effect of persuasive technology on adherence to the personalised dietary advice aiming at increasing protein intake to at least 1.2 g/kg aBW/day in a subsample of Dutch participants from intervention group 1 (n=24) and intervention group 2 (n=24), that is, the first 24 participants of intervention group 1 and the first 24 participants of intervention group 2 that consent to it (written informed consent will be signed).

Participants will be provided with a food storage box that registers which provided protein-enriched food products are taken out. The food box is used to store the protein-enriched food products provided by the research team. Participants will also receive a tablet that allows participants to register any consumed protein-enriched food products and supports them in finding alternative food products that contain a comparable amount of protein. For this, the system uses the personalised dietary advice as provided by the nutritionist and data from the storage box. The tablet application aims to stimulate adherence to the dietary advice by providing tailored and personalised messages. In addition, personality characteristics and communication style preferences that are determined via a questionnaire completed at baseline are used to tailor the style and tone of these messages. 72

In addition to the personalised messages, half of the participants from intervention groups 1 and 2 who participate in the persuasive technology substudy will also receive a gamified version of the tablet application (n=12+n=12). In this version, participants can earn game points by registering their consumed protein-(en)rich(ed) food products and by playing mini-games about the protein content of foods (ie, guess the protein content, moreor-less protein). The distribution of receiving the gamified version versus standard version is quasi-randomised, where we will balance the group size.

At the consultation meeting, participants receive their food storage box and tablet. Both are fully configured, that is, they are loaded with their personal dietary advice. After the 6-month follow-up visit, participants will be asked to return the equipment and fill out questions on the feasibility and user experience of the provided persuasive technology.

The secondary objectives are (1) to investigate to what extent participants perceive messages of which the style and tone are adapted to their personal characteristics as personalised and adequate, and (2) to determine the effect of gamification on the effectiveness and feasibility of the persuasive technology.

Microbiota study

In the microbiota study, the effect of personalised dietary advice aiming at increasing protein intake in community-dwelling older adults with lower habitual protein intake on both the oral and gut microbiota is investigated. The study will be conducted at both study sites.

The human microbiota consists of the 4*10¹³ microorganisms that inhabit the body.⁷³ The emergence of next generation DNA sequencing techniques at the start of the 21st century has allowed more detailed study of the microbiota and since then, the microbiota composition has been associated with both health and disease,⁷⁴ as well as ageing itself. 75 76 Moreover, several interventional studies proved that dietary changes also affect the gut microbiota, with the first microbial shifts being evident within 48 hours.⁷⁷ The altered microbiota in turn, can differentially affect the human host metabolism through the production of metabolically active metabolites. Less is known about the oral microbiota. It was found to be associated with oral health and function and even nutritional status, ⁷⁸ ⁷⁹ but its possible role in undernutrition in older adults has not been investigated.

A fresh frozen faecal sample and tongue swab are collected at baseline and 6-month follow-up visit once written informed consent is provided. Participants from either the control group or intervention group 1 can be included in this study. Participants from the intervention group 2 are excluded to limit the number of groups and parameters in this exploratory study. Additional exclusion criteria are: use of systemic antibiotics in the 3 months prior to the first sampling visit, diagnosis with inflammatory bowel disease and prolonged institutionalisation (>4 weeks) in the 3 months prior to the first sampling visit. There is no restriction other than consent rate to the number of PROMISS participants that will be included in this side study.

Once all samples from all participants are collected, faecal samples are shipped to the Wallenberg Laboratory of Cardiovascular and Metabolic research (at the University of Gothenburg, in Sweden) for 16S ribosomal RNA (rRNA) sequencing using sequencing methods previously described. The tongue swabs will be sent to the Netherlands Organisation for Applied Scientific Research for 16S rRNA sequencing as is previously described. 81

fMRI study

In the fMRI study, we will investigate the effect of personalised dietary advice aiming at increasing protein intake in community-dwelling older adults with lower habitual protein intake on central brain circuits involved in the regulation of appetite. Several studies demonstrated that increasing protein intake affects appetite⁸² and the gut microbiota.⁸³ However, none have studied the effects on both simultaneously, or the interaction. An fMRI scan will be used to measure the brain responses to visual or actual food cues. Brain activity in response to food cues will also be related to (shifts) in the gut microbiota. Therefore, only participants from the microbiota side study can be included in this study, with additional exclusion criteria: being claustrophobic, being diagnosed with a mental disorder (eg, depression or addiction), being uncorrectable visually or hearing impaired, or having a contraindication for MRI scans (eg, having a pacemaker). Up



to 50 participants will be included in this side study. This side study will only be conducted at the Dutch study site.

Once written informed consent is provided, participants who are included in this side study will be asked to visit the Amsterdam University Medical Centre, location VUmc, for an fMRI scan two times during the study period: at baseline and at 6-month follow-up visit. Prior to the fMRI scan, additional salivary and blood samples will be collected for determination of additional nutritional and microbial biomarkers. The protocol for the fMRI experiments has been previously described. 84 85

DISCUSSION

There is an ongoing discussion whether the EFSA RDA of 0.8 g protein/kg BW/day is sufficient for older adults and whether it should be increased to at least 1.0-1.2 g protein/kg BW/day to support muscle health and functioning. National guidelines of some European countries already increased their RDA, that is, the RDA of the German-speaking countries (D-A-CH) is increased to 1.0 g/kg BW/day, 86 and the Nordic Nutrition Recommendation has increased their RDA to 1.2 g/kg BW/day.⁸⁷ The PROMISS trial is the first RCT which will investigate the effect of personalised dietary advice aiming at increasing protein intake and the combined effect of personalised dietary advice aiming at increasing protein and the timing of protein intake in close proximity of usual physical activity, on change in physical functioning after 6 months among communitydwelling older adults (≥65 years) with a habitual protein intake of <1.0 g/kg aBW/day. The PROMISS trial will therefore provide additional insight to the question whether the current EFSA RDA for protein for older adults should be increased to 1.2 g/kg aBW/day, and whether optimal timing of protein intake will additionally benefit physical functioning.

A strong and unique aspect of the PROMISS trial is that we will include participants with a habitual protein intake <1.0 g/kg aBW/day, excluding those with a BMI <18.5 and >32.0 kg/m². This will allow us to examine the effects of increasing protein intake from <1.0 to at least 1.2 g/kg aBW/day. An innovative component of our study is that we will investigate the combined benefit of increasing protein intake and timing of protein intake with usual physical activity on physical functioning and other healthrelated outcomes. Another strength is that in our study the intervention is based on personalised dietary advice which is likely more feasible in the long term to maintain in everyday life, compared with providing customprepared meals 19 or protein supplements, 88 89 as done in most other studies. Finally, we will be able to investigate the effect of persuasive technology on adherence to the dietary advice strategy, and the effect of the dietary advice on the microbiota composition and on central responses to food-cues in brain areas involved in appetite regulation. One limitation of this study is that the biological

value of the total protein intake (ie, type of amino acids) is unknown. Another limitation is that the duration of the trial might not be long enough to observe a sufficient amount of incident cases of for example, risk of malnutrition, frailty or risk of sarcopenia.

In summary, this RCT will demonstrate the effectiveness of personalised dietary advice aiming at increasing protein intake to at least 1.2 g protein/kg BW/day on physical functioning in older adults with a lower habitual protein intake, with or without the advice to consume protein in close proximity of usual physical activity.

ETHICS AND DISSEMINATION

The study has been approved by the Ethics Committee of the Helsinki University Central Hospital, Finland (ID of the approval: HUS/1530/2018) and The Medical Ethical Committee of the Amsterdam UMC, location VUmc, Amsterdam, the Netherlands (ID of the approval: 2018.399). Oral informed consent will be obtained from each participant before the screening procedure and written informed (please see online supplemental appendix 2) consent will be obtained from each participant before any measurement takes place. Personal data were not identifiable during the analysis.

Results will be sent to national and international conferences and will submitted for publication in peer-reviewed journals. In addition, lay abstracts will be made available for participants and the public. Links to research output and dissemination activities will be made available on the PROMISS website, available at www.promiss-vu.eu and social media channels.

Author affiliations

¹Department of Health Sciences, Faculty of Science, and the Amsterdam Public Health research institute, Vrije Universiteit Amsterdam, Amsterdam, The Netherlands ²Department of General Practice and Primary Health Care, University of Helsinki, Helsinki, Finland

³Unit of Primary Health Care, Helsinki University Central Hospital, Helsinki, Finland ⁴Department of Internal Medicine, Amsterdam UMC, Vrije Universiteit Amsterdam, Amsterdam Public Health research institute, Amsterdam UMC, Amsterdam, The Netherlands

⁵Wallenburg Laboratory, Department of Molecular and Clinical Medicine,
Sahlgrenska Academy, University of Gothenburg, Gothenburg, Sweden
⁶Department of Computer Science, Vrije Universiteit Amsterdam, Amsterdam, The
Netherlands

Acknowledgements We acknowledge the members of the PROMISS trial group and we thank the study participants. We thank Jan de Vries for his ethical advice, and Martin den Heijer and Kaisu Pitkälä for their medical advice.

Contributors IR, HAHW, IAB, MRO and MV obtained funding for the PROMISS project. IR and HAHW coordinated the trial centre at the Vrije Universiteit Amsterdam, the Netherlands. SKJ and MHS coordinated the trial centre at the Helsinki University, Finland. All authors contributed to the conception and designing of the trial. IR drafted the manuscript. JEB provided cost-effectiveness expertise in clinical trial design. LDK provided statistical expertise and will conduct the primary statistical analysis. KSF drafted the sections for the microbiota and fMRI ancillary studies. MCAK and LMvdL drafted the section for the persuasive technology study. HAHW, SKJ, MHS, RN, IAB, MRO, KHP, RV and MV critically reviewed the manuscript. All authors approved the final version.

Funding Funding for this research is provided by EU Horizon 2020 PROMISS Project 'Prevention Of Malnutrition In Senior Subjects in the EU', Grant agreement



no. 678 732. Protein-enriched food products are provided by Kellogg and Fonterra. Costs for these products are also funded through the EU Horizon 2020 PROMISS grant.

Competing interests None declared.

Patient consent for publication Not required.

Provenance and peer review Not commissioned; externally peer reviewed.

Supplemental material This content has been supplied by the author(s). It has not been vetted by BMJ Publishing Group Limited (BMJ) and may not have been peer-reviewed. Any opinions or recommendations discussed are solely those of the author(s) and are not endorsed by BMJ. BMJ disclaims all liability and responsibility arising from any reliance placed on the content. Where the content includes any translated material, BMJ does not warrant the accuracy and reliability of the translations (including but not limited to local regulations, clinical guidelines, terminology, drug names and drug dosages), and is not responsible for any error and/or omissions arising from translation and adaptation or otherwise.

Open access This is an open access article distributed in accordance with the Creative Commons Attribution 4.0 Unported (CC BY 4.0) license, which permits others to copy, redistribute, remix, transform and build upon this work for any purpose, provided the original work is properly cited, a link to the licence is given, and indication of whether changes were made. See: https://creativecommons.org/licenses/by/4.0/.

ORCID ID

Ilse Reinders http://orcid.org/0000-0003-2156-4254

REFERENCES

- 1 EFSA. Scientific opinion on dietary reference values for protein. EFSA panel on dietetic products, nutrition and allergies (NDA). EFSA J 2012:10:2257.
- 2 Bauer J, Biolo G, Cederholm T, et al. Evidence-based recommendations for optimal dietary protein intake in older people: a position paper from the PROT-AGE Study Group. J Am Med Dir Assoc 2013:14:542–59.
- 3 Deutz NEP, Bauer JM, Barazzoni R, et al. Protein intake and exercise for optimal muscle function with aging: recommendations from the ESPEN expert group. Clin Nutr 2014;33:929–36.
- 4 Cuthbertson D, Smith K, Babraj J, et al. Anabolic signaling deficits underlie amino acid resistance of wasting, aging muscle. Faseb J 2005:19:1–22.
- 5 Moore DR, Churchward-Venne TA, Witard O, et al. Protein ingestion to stimulate myofibrillar protein synthesis requires greater relative protein intakes in healthy older versus younger men. J Gerontol A Biol Sci Med Sci 2015;70:57–62.
- 6 Wall BT, Gorissen SH, Pennings B, et al. Aging is accompanied by a blunted muscle protein synthetic response to protein ingestion. PLoS One 2015;10:e0140903.
- 7 Murphy CH, Saddler NI, Devries MC, et al. Leucine supplementation enhances integrative myofibrillar protein synthesis in free-living older men consuming lower- and higher-protein diets: a parallel-group crossover study. Am J Clin Nutr 2016;104:1594–606.
- 8 Holwerda AM, Paulussen KJM, Overkamp M, et al. Dose-Dependent increases in whole-body net protein balance and dietary protein-derived amino acid incorporation into myofibrillar protein during recovery from resistance exercise in older men. J Nutr 2019;149:221–30.
- 9 Houston DK, Nicklas BJ, Ding J, et al. Dietary protein intake is associated with lean mass change in older, community-dwelling adults: the health, aging, and body composition (health ABC) study. Am J Clin Nutr 2008;87:150–5.
- 10 Houston DK, Tooze JA, Garcia K, et al. Protein intake and mobility limitation in community-dwelling older adults: the health ABC study. J Am Geriatr Soc 2017;65:1705–11.
- 11 Gray-Donald K, St-Arnaud-McKenzie D, Gaudreau P, et al. Protein intake protects against weight loss in healthy community-dwelling older adults. J Nutr 2014;144:321–6.
- Mendonça N, Granic A, Hill TR, et al. Protein intake and disability trajectories in very old adults: the Newcastle 85+ study. J Am Geriatr Soc 2019:67:50-6.
- 13 Ten Haaf DSM, Nuijten MAH, Maessen MFH, et al. Effects of protein supplementation on lean body mass, muscle strength, and physical performance in nonfrail community-dwelling older adults: a systematic review and meta-analysis. Am J Clin Nutr 2018;108:1043–59.

- 4 Layman DK. Dietary guidelines should reflect new understandings about adult protein needs. *Nutr Metab* 2009;6:12.
- 15 Paddon-Jones D, Campbell WW, Jacques PF, et al. Protein and healthy aging. *Am J Clin Nutr* 2015.
- 16 Park Y, Choi J-E, Hwang H-S. Protein supplementation improves muscle mass and physical performance in undernourished prefrail and frail elderly subjects: a randomized, double-blind, placebocontrolled trial. *Am J Clin Nutr* 2018;108:1026–33.
- 17 Ten Haaf DSM, Eijsvogels TMH, Bongers CCWG, et al. Protein supplementation improves lean body mass in physically active older adults: a randomized placebo-controlled trial. J Cachexia Sarcopenia Muscle 2019;10:298–310.
- 18 Beelen J, de Roos NM, de Groot LCPGM. A 12-week intervention with protein-enriched foods and drinks improved protein intake but not physical performance of older patients during the first 6 months after Hospital release: a randomised controlled trial. *Br J Nutr* 2017;117:1541–9.
- 19 Bhasin S, Apovian CM, Travison TG, et al. Effect of protein intake on lean body mass in functionally limited older men: a randomized clinical trial. JAMA Intern Med 2018;178:530–41.
- 20 Cermak NM, Res PT, de Groot LCPGM, et al. Protein supplementation augments the adaptive response of skeletal muscle to resistance-type exercise training: a meta-analysis. Am J Clin Nutr 2012;96:1454–64.
- 21 Finger D, Goltz FR, Umpierre D, et al. Effects of protein supplementation in older adults undergoing resistance training: a systematic review and meta-analysis. Sports Med 2015;45:245–55.
- 22 Rondanelli M, Klersy C, Terracol G, et al. Whey protein, amino acids, and vitamin D supplementation with physical activity increases fat-free mass and strength, functionality, and quality of life and decreases inflammation in sarcopenic elderly. Am J Clin Nutr 2016;103:830–40.
- 23 Liao C-D, Tsauo J-Y, Wu Y-T, et al. Effects of protein supplementation combined with resistance exercise on body composition and physical function in older adults: a systematic review and metaanalysis. Am J Clin Nutr 2017;106:1078–91.
- 24 Englund DA, Kirn DR, Koochek A, et al. Nutritional supplementation with physical activity improves muscle composition in Mobility-Limited older adults, the VIVE2 study: a randomized, doubleblind, placebo-controlled trial. J Gerontol A Biol Sci Med Sci 2017;73:95–101.
- 25 Mori H, Tokuda Y. Effect of whey protein supplementation after resistance exercise on the muscle mass and physical function of healthy older women: a randomized controlled trial. *Geriatr Gerontol Int* 2018;18:1398–404.
- 26 Seino S, Sumi K, Narita M, et al. Effects of low-dose dairy protein plus micronutrient supplementation during resistance exercise on muscle mass and physical performance in older adults: a randomized, controlled trial. J Nutr Health Aging 2018;22:59–67.
- 27 Cribb PJ, Hayes A. Effects of supplement timing and resistance exercise on skeletal muscle hypertrophy. *Med Sci Sports Exerc* 2006;38:1918–25.
- 28 Cederholm T, Jensen GL, Correia MITD, et al. GLIM criteria for the diagnosis of malnutrition - A consensus report from the global clinical nutrition community. Clin Nutr 2019;38:1–9.
- 29 Kim S, Leng XI, Kritchevsky SB. Body composition and physical function in older adults with various comorbidities. *Innov Aging* 2017;1:igx008.
- 30 Vincent HK, Vincent KR, Lamb KM. Obesity and mobility disability in the older adult. Obes Rev 2010;11:568–79.
- 31 Kritchevsky SB, Beavers KM, Miller ME, et al. Intentional weight loss and all-cause mortality: a meta-analysis of randomized clinical trials. PLoS One 2015;10:e0121993.
- 32 Fouque D, Aparicio M. Eleven reasons to control the protein intake of patients with chronic kidney disease. *Nat Clin Pract Nephrol* 2007;3:383–92.
- 33 Fouque D, Pelletier S, Mafra D, et al. Nutrition and chronic kidney disease. *Kidney Int* 2011;80:348–57.
- 34 Eyre S, Attman P-O, Haraldsson B. Positive effects of protein restriction in patients with chronic kidney disease. J Ren Nutr 2008;18:269–80.
- 35 Folstein MF, Folstein SE, McHugh PR. "Mini-mental state". A practical method for grading the cognitive state of patients for the clinician. J Psychiatr Res 1975;12:189–98.
- 36 Berner LA, Becker G, Wise M, et al. Characterization of dietary protein among older adults in the United States: amount, animal sources, and meal patterns. J Acad Nutr Diet 2013;113:809–15.
- 37 Wijnhoven HAH, Elstgeest LEM, de Vet HCW, et al. Development and validation of a short food questionnaire to screen for low protein intake in community-dwelling older adults: the protein screener 55+ (Pro55+). PLoS One 2018;13:e0196406.



- 38 The National Institute for Health and Welfare. Fineli: the National food composition database in Finland. Available: https://fineli.fi/fineli/en/ index
- 39 NEVO. Nederlands Voedingsstoffenbestand 2016 (Dutch food composition table 2016): Voedingscentrum, 2016. Available: https://nevo-online.rivm.nl/
- 40 English KL, Paddon-Jones D. Protecting muscle mass and function in older adults during bed rest. *Curr Opin Clin Nutr Metab Care* 2010;13:34–9
- 41 Paddon-Jones D, Rasmussen BB. Dietary protein recommendations and the prevention of sarcopenia. *Curr Opin Clin Nutr Metab Care* 2009:19:86-90
- 42 Deutz NE, Wolfe RR. Is there a maximal anabolic response to protein intake with a meal? *Clin Nutr* 2013;32:309–13.
- 43 Nabuco HCG, Tomeleri CM, Sugihara Junior P, et al. Effects of whey protein supplementation pre- or Post-Resistance training on muscle mass, muscular strength, and functional capacity in pre-conditioned older women: a randomized clinical trial. *Nutrients* 2018;10. doi:10.3390/nu10050563. [Epub ahead of print: 03 May 2018].
- 44 Simonsick EM, Montgomery PS, Newman AB, et al. Measuring fitness in healthy older adults: the health ABC long distance corridor walk. J Am Geriatr Soc 2001;49:1544–8.
- 45 Simonsick EM, Fan E, Fleg JL. Estimating cardiorespiratory fitness in well-functioning older adults: treadmill validation of the long distance corridor walk. J Am Geriatr Soc 2006;54:127–32.
- 46 Newman AB, Simonsick EM, Naydeck BL, et al. Association of longdistance corridor walk performance with mortality, cardiovascular disease, mobility limitation, and disability. JAMA 2006;295:2018–26.
- 47 Beaudart C, Rolland Y, Cruz-Jentoft AJ, et al. Assessment of muscle function and physical performance in daily clinical practice: a position paper endorsed by the european society for clinical and economic aspects of osteoporosis, osteoarthritis and musculoskeletal diseases (ESCEO). Calcif Tissue Int 2019;105:1–14.
- 48 Sayers SP, Guralnik JM, Newman AB, et al. Concordance and discordance between two measures of lower extremity function: 400 meter self-paced walk and SPPB. Aging Clin Exp Res 2006;18:100–6.
- 49 Gurainik JM, Simonsick EM, Ferrucci L, et al. A short physical performance battery assessing lower extremity function: association with self-reported disability and prediction of mortality and nursing home admission. J Gerontol 1994;49:M85–94.
- 50 Rantanen T, Era P, Kauppinen M, Heikkinen E, et al. Maximal isometric muscle strength and socioeconomic status, health, and physical activity in 75-year-old persons. J Aging Phys Act 1994;2:206–20.
- 51 Rijk JM, Roos PR, Deckx L, et al. Prognostic value of handgrip strength in people aged 60 years and older: a systematic review and meta-analysis. *Geriatr Gerontol Int* 2016;16:5–20.
- 52 Wu Y, Wang W, Liu T, et al. Association of grip strength with risk of all-cause mortality, cardiovascular diseases, and cancer in community-dwelling populations: a meta-analysis of prospective cohort studies. J Am Med Dir Assoc 2017;18:551.e17–551.e35.
- 53 Roberts HC, Denison HJ, Martin HJ, et al. A review of the measurement of grip strength in clinical and epidemiological studies: towards a standardised approach. Age Ageing 2011;40:423–9.
- 54 Visser M, Goodpaster BH, Kritchevsky SB, et al. Muscle mass, muscle strength, and muscle fat infiltration as predictors of incident mobility limitations in well-functioning older persons. J Gerontol A Biol Sci Med Sci 2005;60:324–33.
- 55 Reinders I, Murphy RA, Koster A, et al. Muscle quality and muscle fat infiltration in relation to incident mobility disability and gait speed decline: the age, Gene/Environment Susceptibility-Reykjavik study. J Gerontol A Biol Sci Med Sci 2015;70:1030–6.
- 56 Reinders I, Murphy RA, Brouwer IA, et al. Muscle quality and myosteatosis: novel associations with mortality risk: the age, gene/ environment susceptibility (AGES)-Reykjavik study. Am J Epidemiol 2016;183:53–60.
- 57 Volaklis KA, Halle M, Meisinger C. Muscular strength as a strong predictor of mortality: a narrative review. *Eur J Intern Med* 2015;26:303–10.
- 58 García-Hermoso A, Cavero-Redondo I, Ramírez-Vélez R, et al. Muscular strength as a predictor of all-cause mortality in an apparently healthy population: a systematic review and metaanalysis of data from approximately 2 million men and women. Arch Phys Med Rehabil 2018;99:2100–13.
- 59 Gerrits HL, Hopman MT, Sargeant AJ, et al. Reproducibility of contractile properties of the human paralysed and non-paralysed quadriceps muscle. Clin Physiol 2001;21:105–13.
- 60 Kyle UG, Genton L, Karsegard L, et al. Single prediction equation for bioelectrical impedance analysis in adults aged 20--94 years. Nutrition 2001;17:248–53.

- 61 Sergi G, De Rui M, Veronese N, et al. Assessing appendicular skeletal muscle mass with bioelectrical impedance analysis in free-living Caucasian older adults. Clin Nutr 2015;34:667–73.
- 62 McCrory MA, Gomez TD, Bernauer EM, et al. Evaluation of a new air displacement plethysmograph for measuring human body composition. Med Sci Sports Exerc 1995;27:1686???1691–91.
- 63 EuroQol Group. EuroQol--a new facility for the measurement of health-related quality of life. *Health Policy* 1990;16:199–208.
- 64 Fried LP, Tangen CM, Walston J, et al. Frailty in older adults: evidence for a phenotype. J Gerontol A Biol Sci Med Sci 2001;56:M146–57.
- 65 Radloff LS. The CES-D scale: a self-report depression scale for research in the general population. Appl Psychol Meas 1977:1:385–401
- 66 Malmstrom TK, Morley JE. SARC-F: a simple questionnaire to rapidly diagnose sarcopenia. J Am Med Dir Assoc 2013;14:531–2.
- 67 Wimo A. Evaluation of the resource utilization and caregiver time in Anti-dementia drug trials-a quantitative battery. Health Econ Dement 1998
- 68 Wilson M-MG, Thomas DR, Rubenstein LZ, et al. Appetite assessment: simple appetite questionnaire predicts weight loss in community-dwelling adults and nursing home residents. Am J Clin Nutr 2005;82:1074–81.
- 69 Perera S, Studenski S, Newman A, et al. Are estimates of meaningful decline in mobility performance consistent among clinically important subgroups? (health ABC study). J Gerontol A Biol Sci Med Sci 2014;69:1260–8.
- 70 Schulz KF, Altman DG, Moher D, et al. Statement: updated guidelines for reporting parallel group randomised trials. BMC Med 2010;2010;18.
- 71 Reinders I, Visser M, Wijnhoven HAH. Two dietary advice strategies to increase protein intake among community-dwelling older adults: a feasibility study. *Clin Nutr ESPEN* 2020;37:157–67.
- 72 Van Der Lubbe LM, Klein MCA. Designing a system with persuasive communication to improve diet compliance for elderly users. In: Proceedings of the 13th EAI International Conference on Pervasive Computing Technologies for Healthcare. Trento, Italy, 2019: 234–41.
- 73 Sender R, Fuchs S, Milo R. Are we really Vastly Outnumbered? revisiting the ratio of bacterial to host cells in humans. *Cell* 2016;164:337–40.
- 74 Schroeder BO, Bäckhed F. Signals from the gut microbiota to distant organs in physiology and disease. *Nat Med* 2016;22:1079–89.
- 75 Biagi E, Nylund L, Candela M, et al. Through ageing, and beyond: gut microbiota and inflammatory status in seniors and centenarians. PLoS One 2010;5:e10667.
- 76 Odamaki T, Kato K, Sugahara H, et al. Age-Related changes in gut microbiota composition from newborn to centenarian: a crosssectional study. BMC Microbiol 2016;16:90.
- 77 David LA, Maurice CF, Carmody RN, et al. Diet rapidly and reproducibly alters the human gut microbiome. *Nature* 2014;505:559–63.
- 78 Yamashita Y, Takeshita T. The oral microbiome and human health. J Oral Sci 2017;59:201–6.
- 79 Testa M, Erbiti S, Delgado A, et al. Evaluation of oral microbiota in undernourished and eutrophic children using checkerboard DNA-DNA hybridization. Anaerobe 2016;42:55–9.
- 80 Deschasaux M, Bouter KE, Prodan A, et al. Depicting the composition of gut microbiota in a population with varied ethnic origins but shared geography. Nat Med 2018;24:1526–31.
- 81 Bosch AATM, Levin E, van Houten MA, et al. Development of upper respiratory tract microbiota in infancy is affected by mode of delivery. EBioMedicine 2016;9:336–45.
- 82 Mollahosseini M, Shab-Bidar S, Rahimi MH, et al. Effect of whey protein supplementation on long and short term appetite: a meta-analysis of randomized controlled trials. Clin Nutr ESPEN 2017;20:34–40.
- 83 van de Wouw M, Schellekens H, Dinan TG, et al. Microbiota-Gut-Brain axis: modulator of host metabolism and appetite. J Nutr 2017;147:727–45.
- 84 van Bloemendaal L, IJzerman RG, Ten Kulve JS, et al. Glp-1 receptor activation modulates appetite- and reward-related brain areas in humans. *Diabetes* 2014;63:4186–96.
- 85 van Bloemendaal L, Veltman DJ, Ten Kulve JS, et al. Brain rewardsystem activation in response to anticipation and consumption of palatable food is altered by glucagon-like peptide-1 receptor activation in humans. *Diabetes Obes Metab* 2015;17:878–86.
- 86 Nutrition reference intake values for the German speaking countries D-A-CH, 2016. Available: https://www.dge.de/wissenschaft/ referenzwerte/protein/
- 87 Nordic Council of Ministers. *Nordic nutrition recommendations 2012. integrating nutrition physical activity*, 2014.



- 88 Tieland M, Franssen R, Dullemeijer C, et al. The impact of dietary protein or amino acid supplementation on muscle mass and strength in elderly people: individual participant data and meta-analysis of RCT's. *J Nutr Health Aging* 2017;21:994–1001.
- 89 Reinders I, Volkert D, de Groot LCPGM, et al. Effectiveness of nutritional interventions in older adults at risk of malnutrition across different health care settings: pooled analyses of individual
- participant data from nine randomized controlled trials. *Clin Nutr* 2019;38:1797–806.
- 90 Saunders JB, Aasland OG, Babor TF, et al. Development of the alcohol use disorders identification Test (AUDIT): WHO collaborative project on early detection of persons with harmful alcohol consumption--II. Addiction 1993;88:791–804.

Appendix

Appendix I

PROMISS project coordination, Vrije Universiteit Amsterdam, Department of Health

Sciences, the Netherlands

Prof. Marjolein Visser, PhD – Principle investigator of the PROMISS project

Prof. Ingeborg A Brouwer, PhD – Project manager of the PROMISS project

Margreet Olthof, PhD – Financial manager of the PROMISS project

Rachel Vijlbrief – Assistant project manager of the PROMISS project

Trial sites

Vrije Universiteit Amsterdam, the Netherlands

Hanneke Wijnhoven, PhD - local principal investigator

Nanouk Bakker Schut – research intern

Judith Bosmans, PhD – researcher

Mariska Bout – dietician and research assistant

Ingeborg Brouwer, PhD – researcher

Nona Kerremans – research intern

Lothar Kuijper, PhD – researcher

Margreet Olthof, PhD – researcher

Ilse Reinders, PhD – local co-principal investigator

Marjon Veeke - dietician and research assistant

Rachel Vijlbrief – researcher

Marjolein Visser, PhD – researcher

Merel Vrijmoeth – dietician and research assistant

Laura Winkens – researcher

<u>University of Helsinki</u>

Merja Suominen, PhD – local principal investigator

Kirsi Ali-Kovero – research assistant

Johannes Anttila – research intern

Aliisa Hyvönen – dietician and research assistant

Henriikka Jussila – research intern

Satu Jyväkorpi, PhD – local co-principal investigator

Riikka Niskanen - dietician and research assistant

Anna-Maria Piipponen – research intern and research assistant

Kaisu Pitkälä, PhD – researcher

Heli Salmenius-Suominen – researcher

Ancillary studies

Persuasive technology study

Michel Klein, PhD – principal investigator of the persuasive technology study, Vrije

Universiteit Amsterdam, the Netherlands

Laura van der Lubbe – researcher, Vrije Universiteit Amsterdam, the Netherlands

Microbiota study and fMRI study

Fredrik Bäckhed, MD, PhD - researcher, University of Gothenburg, Gothenburg, Sweden and

University of Copenhagen, Copenhagen, Denmark

Kristien Fluitman, MD – researcher, Amsterdam UMC, location VUmc, Amsterdam, the

Netherlands

Richard Ijzerman, MD, PhD – researcher, *Amsterdam UMC, location VUmc, Amsterdam, the Netherlands*

Bart Keijser, PhD – researcher, TNO earth, Zeist, the Netherlands and Academic Center for Dentistry Amsterdam, the Netherlands

Max Nieuwdorp, MD, PhD – principal investigator of the microbiota study and fMRI study, *Amsterdam UMC, location AMC and location VUmc, Amsterdam, the Netherlands*

Toestemmingsverklaring hoofdstudie



Toestemmingsformulier proefpersoon

Effectiviteit van het verhogen van eiwitinname op fysiek functioneren

- Ik heb de informatiebrief gelezen. Ook kon ik vragen stellen. Mijn vragen zijn voldoende beantwoord. Ik had genoeg tijd om te beslissen of ik meedoe.
- Ik weet dat meedoen vrijwillig is. Ook weet ik dat ik op ieder moment kan beslissen om toch niet mee te doen of te stoppen met het onderzoek. Daarvoor hoef ik geen reden te geven.
- Ik geef toestemming voor het informeren van mijn huisarts dat ik meedoe aan dit onderzoek.
- Ik geef toestemming voor het informeren van mijn huisarts over eventuele afwijkingen die tijdens het onderzoek gevonden worden.
- Ik geef toestemming voor het opvragen van informatie bij mijn huisarts over mijn nierfunctie, mochten er twijfels over de effecten op mijn gezondheid bestaan.
- Ik weet dat sommige mensen mijn gegevens kunnen inzien. Die mensen staan vermeld in deze informatiebrief.
- Ik geef toestemming voor het verzamelen en gebruiken van mijn gegevens op de manier en voor de doelen die in de informatiebrief staan.
- Ik geef toestemming om mijn gegevens op de onderzoekslocatie nog 15 jaar na dit onderzoek te bewaren.
- Ik wil meedoen aan dit onderzoek.

Versie 2, 7 augustus 2018

Naam proefpersoon:						
Handtekening:	Datum : / /					
Ik verklaar dat ik deze proefpersoon volledig heb ge	ïnformeerd over het genoemde onderzoek.					
Als er tijdens het onderzoek informatie bekend wordt die de toestemming van de proefpersoon zou kunnen beïnvloeden, dan breng ik hem/haar daarvan tijdig op de hoogte.						
Naam onderzoeker (of diens vertegenwoordiger):						
Handtekening:	Datum: / /					

pagina 1 van 1