BMJ Open Cross-sectional study of BMI, weight concern, body size perception, dieting and mental distress in adolescents: The **HUNT Study**

Farzaneh Saeedzadeh Sardahaee (1), 1,2 Kirsti Kvaløy^{3,4}

To cite: Saeedzadeh Sardahaee F. Kvaløv K. Cross-sectional study of BMI, weight concern, body size perception, dieting and mental distress in adolescents: The HUNT Study. BMJ Open 2022;12:e045962. doi:10.1136/ bmjopen-2020-045962

Prepublication history for this paper is available online. To view these files, please visit the journal online (http://dx.doi. org/10.1136/bmjopen-2020-045962).

Received 03 February 2021 Accepted 27 March 2022



Check for updates

@ Author(s) (or their employer(s)) 2022. Re-use permitted under CC BY-NC. No commercial re-use. See rights and permissions. Published by BMJ.

¹Public Health and Nursing, Norges teknisknaturvitenskapelige universitet, Trondheim, Norway ²Department of Forensic Psychiatry Brøset, St. Olav University Hospital, Trondheim, Trøndelag, Norway ³Department of Public Health and Nursing, Norwegian University of Science and Technology, Trondheim, Norway ⁴Department of Community Medicine, UiT Arctic University of Norway, Tromso, Norway

Correspondence to

Dr Farzaneh Saeedzadeh Sardahaee; farzaneh.sardahaee@ googlemail.com

ABSTRACT

Objective We examined the associations between body mass index (BMI), weight concern, body size perception, dieting and mental distress in a population-based study of 7350 adolescents.

Design Cross-sectional.

Settings Data from a Norwegian population-based cohort, The Young-HUNT3 (2006-2008) from the county of Nord-Trøndelag, Norway,

Participants A total of 7350 adolescents (13-19 years) who had both self-reported questionnaire data and anthropometric measures.

Primary outcome measures Odds for mental distress given sex. BMI, weight concern, body size perception and dieting. Analyses were performed in binomial logistic regression models.

Results Compared with being overweight/obese, having weight concern, irrespective of BMI, was associated with higher OR for mental distress (MD) among boys and girls. Body size overestimation was associated with an increase in the OR for MD, in participants who were overweight/ obese, had weight concern or dieted. This effect was more pronounced in boys.

Conclusions Weight concern and body-size estimation are strongly associated with mental health in adolescent boys and girls. Routine assessment of adolescents' attitudes towards their weight and body size is advised.

INTRODUCTION

Long-term negative effects of paediatric obesity on the physical and mental wellbeing are widely known. Preventing obesity has however, proved difficult. 1-3 To lose weight, many adolescents resort to dieting; whose effectivity and long-term health consequences are debated. 4-7 In order to strive to achieve (or maintain) normal weight, it is necessary for individuals, to have awareness of their own body.

Previous studies in adolescent populations, have collectively pointed at inter-related and multifaceted relationships between body awareness, body mass index (BMI) and dieting.4-7 High BMI and having concerns about one's weight or body size have been

Strengths and limitations of this study

- Our findings were based on a study of a large, population-representative data set of male and female adolescents.
- Stratification of our study population into smaller groups based on their body size perception and weight concern allowed for inferences being made on the interaction terms between the two, which had clear methodological advantage in making inferences as to which component seemed to contribute more to the outcome variable.
- The relationship of weight concern, body-size estimation and mental distress has been discussed within the framework of the cognitive dissonance
- A limitation of this study was the cross-sectional design that is not suitable for studying causality between exposure and outcome variables.

associated with poorer mental health among adolescents, but what contributes to this association is not fully understood.⁶

Body awareness is a human construct, formed by comparisons made between individuals' perception of their own body (body-image) to that of others (bodyideal). The definition of body-ideals may vary depending on the context within which it is applied. In medical terms, there is a preference for normal BMI (defined by the WHO as between 18.5 and 24.9). Societal body-ideals, which seems to be culturally dependent, is what advance individuals towards goals such as being liked or being successful. In a societal context, emphasis is often put on body shape/size. Weight perception and body-ideals may vary in different racial or ethnical groups. 10 For instance, in western societies, there is a preference for overly thin bodies in girls¹¹ and masculine and lean bodies in boys. 12-15 Individuals may also compare their weight



(or BMI) to what they consider most prevalent (hence normal) by looking at their peers. ¹⁴

In the past few decades, there has been a significant increase in the obesity rate and mean population BMI among both adults and adolescents. ¹⁶ This is contrary to the current societal preference for overly thin body-ideals many adolescents find unattainable. ⁹ In today's western societies, the perceived distance between BMI in overweight/obese individuals and societal or medical body-ideals has increased compared with previous situations. In contrast, due to the increase in mean population BMI, the perceived distance between BMI in overweight/obese individuals and the population norm has decreased. It is known that holding contradictory elements of cognition causes psychological discomfort (cognitive dissonance theory). ¹⁷¹⁸

Psychological theories have provided a scientific framework for studying body-image. ¹⁷ For instance, in the field of eating behaviour, cognitive dissonance theory (CDT) has been applied to study body acceptance in female adolescents and adults. ¹⁹ CDT suggests that humans have an inert drive to create and maintain harmony between their attitudes and behaviour, because disharmony (or cognitive dissonance) causes psychological discomfort. Accordingly, incongruency between the body-ideals themselves, as well as incongruency between individuals' body-image and their body-ideals, could create psychological discomfort, which may then be reduced by making changes in cognition or behaviour (such as dieting).

In the current study, we have explored associations between body-image, dieting and mental distress in 7350 Norwegian adolescents who had taken part in The Young-HUNT3 Survey (2006–2008). Body-ideals were defined as, 1-being of normal weight BMI (medical preference), and 2—being closer to societal thinner/ leaner body-ideals. Taking advantage of data available on a range of health-related issues, we divided our participants into groups based on their BMI, body-image and dieting behaviour. Body-image consisted of two elements: individuals' perception of their weight (weight concern) and body size (body size underestimation and overestimation). Odds for mental distress were then estimated across these groups. By cross-comparing the odds we made inferences as to which body-ideals seem to be playing a greater part in increasing psychological discomfort among adolescents.

We hypothesised that adolescents with excess weight, experience higher psychological discomfort due to an increase in the discrepancy between their weight perception and societal preference for thinness and medical preference for lower BMI. We hypothesised that body size overestimation is associated with higher psychological discomfort because overestimation puts adolescents in a less favourable position compared with the societal body-ideal. Due to greater societal preference for thinness in girls, we expected this association to be stronger in the female group. We hypothesised that body size underestimation in adolescents is associated with lower

psychological discomfort because the underestimation puts the adolescents in a more favourable position compared with the societal body-ideal. Within the context of CDT, behavioural changes such as dieting are expected to reduce psychological discomfort caused by cognitive dissonance between body-image and body-ideals. We therefore hypothesised that dieting is associated with lower odds for mental distress (MD), in both girls and boys.

To our best knowledge, this is the first time CDT is used as a theoretical framework to infer the relative significance of societal definitions of body-ideals for body-awareness at adolescence.

METHODS Participants

Data from The Young-HUNT3 Survey (YH3) (2006–2008) was used in the present study. YH3 is the third wave of the adolescent arm of the Trøndelag Health Study (The HUNT Study).

The Young-HUNT surveys were carried out at the Nord-Trøndelag Region County's schools, and comprises three cross-sectional surveys: Young-HUNT1, YH1 (1995–1997), Young-HUNT3, YH3 (2006–2008) and Young-HUNT4, YH4 (2016–2019). A survey of a limited number of Young-HUNT1 participants was done in a smaller cohort, Young-HUNT2, YH2 (2000–2001).

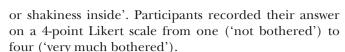
After completion of YH3 and in total, data on 17 820 adolescent research participants (13–19 years old, response rate 78%–90%) were collected. Cohort profiles of The HUNT Study are previously described elsewhere. $^{20\ 21}$

YH3 data included self-administered questionnaires, structured interviews, collection of biological samples and clinical measurements, carried out by trained personnel. For anthropometric measurements of height, weight, hip and waist circumference, standard procedures were followed.²¹ In the present study, questionnaire data and anthropometric measurements have been used.

In total, 8202 individuals in junior and senior high schools participated in YH3 (78% response rate). ²¹ Of those, 7718 individuals had both answered the YH3 questionnaire and had anthropometric measurements data available. Due to missing data on body size perception, dieting or MD, 386 participants were excluded from our study. The total study population was 7350 (3806 boys and 3544 girls).

MEASUREMENTS Mental distress

The five-item Hopkins Symptom Checklist (SCL-5)²² was used to evaluate participants' level of MD. SCL-5, a valid and reliable measure of MD²² ²³ consists of the following question items: 'Feeling blue',—'Feeling fearful',—'Feeling hopeless about the future',—'Worrying too much about things' and—'Experiencing nervousness



Only participants (N=7329) who had answered four or more questions were included. The mean scores for each question were summed up to a total score that was then divided by the number of questions answered. Based on a previously defined cut-off point, ²² participants with 'high' MD (≥2) were identified and compared with those with 'low' (<2) levels of MD. In this paper, adolescents with high MD are referred to as those with MD.

Anthropometric measures

Participants' weight was measured to the nearest half kilo and height to the nearest cm.²¹ BMI was calculated as weight (kg)/height² (m²). The adolescent BMI-based weight categories were defined using the age-specified and sex-specified International Obesity Task Force cut-off values, 24 55 participants were grouped into four categories; obese, overweight, normal weight or underweight. In the analyses, overweight and obese in addition to underweight and normal weight were collapsed into groups.

Weight concern and dieting

The Young HUNT research participants were asked a series of questions about their «Meals and eating habits», including a question item on dieting.²⁶ The dieting item consists of the following question: 'Are you trying to lose weight?', with the answer options: 'No, I am comfortable with my weight' (1), 'No, but I need to lose weight' (2) or 'Yes' (3). The two latter options both indicated weight concern, but only the latter point to actively changing eating behaviours to reduce weight.

By pairing this information with participants' actual BMI-based weight category, we stratified participants into the following five groups (also see figures 1 and 2) that bore information on participants' BMI-based weight

category, weight concern or dieting behaviour (or the lack of).

- 1. Unnecessary weight concern (UC): Normal or underweight adolescents with UC, but without dieting behaviour (answer option 2).
- 2. Unnecessary weight concern with dieting (UD): Normal or underweight adolescents with weight concern and dieting behaviour (answer option 3).
- 3. Healthy weight concern with dieting (HD): Overweight/obese adolescents with weight concern and dieting behaviour (answer option 3).
- 4. Lack of weight concern (LC): Overweight/obese adolescents who were neither concerned about their weight, nor dieted (answer option 1).
- 5. Reference: Normal or underweight adolescents with no weight concern or dieting behaviour (answer option 1).

Body size perception

Study participants were asked about how they perceived their body size as follows: 'Do you consider yourself to be: 'very fat', 'quite fat', 'about the same as others', 'quite thin' or 'very thin'?

By combining individuals' body size perception (BSP) with their BMI-based weight category, we defined three BSP groups: BSP overestimation (normal weight underweight who consider themselves 'very fat', 'quite fat'), BSP underestimation (overweight/obese who consider themselves 'about the same as others', 'quite thin' or 'very thin') and accurate BSP estimation (for instance, overweight obese who thought they were quite fat or very fat).

Statistical analysis

A three-way log-linear analysis was performed to determine which model components (individuals' BMI-based weight category, weight concern, BSP, dieting and sex) were necessary to retain in order to best account for the

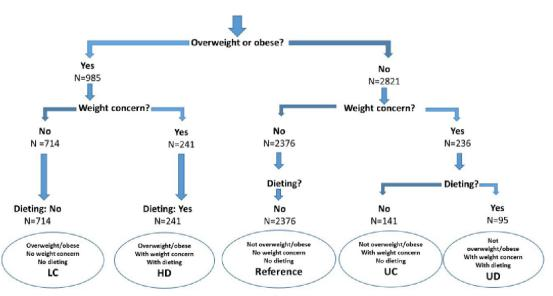


Figure 1 Study population men N=3806. HD, healthy dieting; LC, lack of weight concern; UC, unnecessary weight concern; UD, unnecessary dieting.

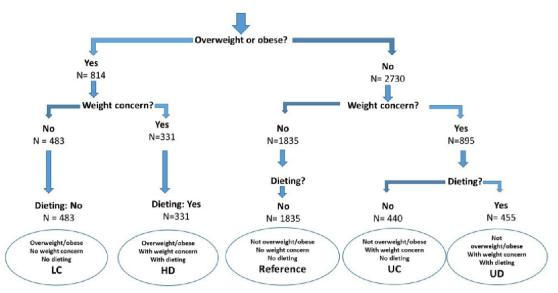


Figure 2 Study population women N=3544. HD, healthy dieting; LC, lack of weight concern; UC, unnecessary weight concern; UD, unnecessary dieting.

data. The log-linear analysis suggested a hierarchical unsaturated model for the associations between sex, weight concern/dieting and body size perception. An unsaturated model was chosen using SPSS Statistics' hierarchical log-linear model selection procedure with a backwards elimination stepwise procedure. This produced a model that included all main effects and two two-way associations of weight concern/dieting and BSP. The log-linear analysis did not recommend including interaction terms between sex and other factors. The model had a likelihood ratio of χ^2 (14) <0.001 p=1.

Binomial logistic regression was employed to study the associations between BMI, weight concern/dieting, BSP and MD among adolescents. Analyses were performed in groups stratified according to weight concern, BSP (BSP overestimation and underestimation) and dieting. After stratification on BSP overestimation and underestimation, groups with BSP underestimation had very few participants; hence excluded from the final analyses. All association analyses were adjusted for age. All association analyses were performed against the group with least cognitive dissonance, that is, adolescents with normal weight, no weight concern, with accurate BSP and not dieting.

Results are reported as OR for MD, with 95% CIs. Overall missingness (<5%) was considered as missing at random. A complete case analyses were performed. IBM SPSS Statistics V.26 was used for the analyses.

Application of CDT

According to CDT, discrepancies between adolescents' body-image and their body-ideals should be associated with increased MD. Emergence of divergent sets of body-ideals would inevitably lead to discrepancy between how adolescents view their weight and body size in different

context within which body-ideals are defined. Accordingly, individuals' sum of cognitive dissonance (CD) due to discrepancy between body-image and body-ideals (see figures 1 and 2), can be considered as the sum of:

- 1. CD due to weight concern as a mismatch between person's actual BMI and medical body-ideal (normal weight BMI).
- 2. CD due to discrepancy between person's body size estimation and their societal body-ideal.

For instance, in a normal weight person who thinks she/he is overweight, CD may be, in part, due to as discrepancy between what the person thinks they weigh and their ideal weight. This ideal weight, however, is defined based on medical and societal expectations. On the other hand, ideal weight may be, in part, relative to the population mean BMI that has been changing upwards in the past few decades. Similarly, changes in CD are expected due to discrepancies between individuals' perception of their body size and an increasingly thin societal body-ideal.

By comparing the odds for MD across groups defined according to their BMI-based weight category, weight concern, BSP (BSP underestimation and overestimation) and dieting, authors made inferences as to which of these possible discrepancies seem to have higher impact on the total CD.

All study procedures were in accordance with the Helsinki Declaration, as of 1975, and revised in 2000.

Participants signed written consents before they were enrolled in The Young-HUNT Study. In Norway, legal age for providing informed consent is 16 years. Written consents were obtained from participants aged 16 years or older and from their parents or legal guardians if participants were younger than 16 years.

Patient and public involvement

No patient involved.



Table 1 Population characteristics

			Boys	Girls	
		N	%	N	%
BMI-based weight categories	Obese	244	6.4	179	4.7
	Overweight	741	19.5	668	17.6
	Normal weight		3.2	179	4.7
	Underweight		70.9	2765	72.9
Are you trying to lose weight?	No, I am happy with my weight	2998	79.8	2206	58.3
	No, but I need to lose weight	423	11.3	760	20.1
	Yes	338	9	819	21.6
Weight concern/ dieting	Unnecessary concern but not dieting in normal weight/underweight (UC)	146	4	440	12.4
	Unnecessary concern and dieting in normal weight/underweight (UD)	95	2.6	455	12.8
	Weight concern and dieting in overweight/obese (HD)	241	6.7	331	9.3
	Lack of concern, no dieting in overweight/obese (LC)	714	19.8	483	13.6
	Lack of concern, no dieting in normal weight/underweight (reference)	2413	66.9	1835	51.8
Body size perception	Very fat	58	1.6	122	3.2
	Quite fat	676	18.1	1008	26.6
	Like others	721	19.3	534	14.1
	Quite thin	66	1.8	41	1.1
	Very thin	2212	59.3	2080	55.0
Body size perception	BSP underestimation	687	19.8	455	13.0
	BSP overestimation	585	16.8	783	22.3
	BSP accurate	2204	63.4	2272	64.7
Mental distress (SCL-5)	Low mental distress (score <2)	3251	89.8	2715	73.0
	High mental distress (score ≥2)	361	10.2	1002	27.0

BMI-based weight categories are age and sex adjusted in accordance with Cole et al. 23 24

BMI, body mass index; BSP, body size perception; HD, healthy dieting; LC, lack of weight concern; MD, mental distress; SCL-5, five-item Hopkins Symptom Checklist; UC, unnecessary weight concern; UD, unnecessary dieting.

RESULTS

Population characteristics

Study participant's characteristics of main variables are summarised in table 1. In total, 7350 adolescents (3806 boys and 3544 girls) were included in the current study (mean age: 15.82 years old).

Most boys (70.9%) and girls (72.9%) were of normal weight BMI. The prevalence of overweight/obesity was slightly higher among boys than girls (25.9% vs 22.3%). Being underweight was slightly more prevalent in girls than boys (4.7% vs 3.2%).

More girls than boys showed UC (overestimation of weight in UC and UD groups, 6.6% in boys vs 25.2% in girls). More boys showed LC/dieting despite being overweight/obese (underestimation of weight in LC group, 19.8% of boys vs 13.6% of girls).

More boys misperceive their body size as thinner (BSP underestimation in 19.8% of boys vs 13% of girls), and more girls misperceived their body size as fatter (BSP overestimation in 16.8% of boys vs 22.3% of girls). In boys, BSP overestimation was more prevalent than weight overestimation (UC and UD groups) (table 1).

The majority of boys and girls were happy with their weight, hence not dieting. Compared with their female counterparts, fewer overweight/obese boys had weight concern or tried to lose weight by dieting (weight

underestimation seen in LC group: 19.8% of boys vs 13.6% of girls). Compared with boys, and irrespective of BMI-based weight category, more girls resorted to dieting in order to lose weight, as expressed by the prevalence of dieting in HD group (9.3% of girls vs 6.7% of boys) and UD group (12.8% of girls vs 2.6% of boys). The higher prevalence of dieting in girls paralleled their higher tendency of BSP overestimation (table 1).

MD was prevalent in both genders, more so in girls than boys (27% vs 10.2%, table 1). The relative risk for MD in girls compared with boys was 2.66, 95% CI 2.38 to 2.96, p value<0.0001 (data not shown).

Association between participants' BMI, weight concern/dieting, BSP and MD

Confirming findings from the initial log-linear analysis, the discrepant number of participants in each BMI-based weight category compared with the size of groups with presumed correlated weight concern or BSP (table 1) showed that weight concern and BSP do not entirely measure the same thing.

In both boys and girls, being overweight/obese was associated with increased odds for MD, independent of the presence of weight concern or dieting (tables 2 and 3; OR for MD in HD and LC groups). Likewise, comparable size effects were observed in the in normal weight/

P value <0.001 <0.001 <0.001 < 0.001 Upper 3.264 4.795 4.308 1.986 95% CI Girls 2.618 Lower 1.235 3.085 2.064 3.358 2.595 3.846 1.566 OR P value 0.002 0.010 0.018 <0.001 Upper 3.412 3.759 3.921 1.844 Associations between weight concern, dieting and mental distress in boys and girls 95% CI Boys Lower 1.333 1.198 1.941 1.059 2.759 2.133 1.397 Unnecessary weight concern and dieting in normal weight/ 2.122 OR Unnecessary weight concern, no dieting in normal weight/ Lack of weight concern, not dieting in overweight/obese (LC) Weight concern and dieting in overweight/obese (HD) underweight (UD) underweight (UC) Table 2

Reference group: Non-overweight/obese participants with no weight concern or dieting. HD, healthy dieting group; LC, lack of weight concern group; UC, unnecessary weight concern group; UD, unnecessary dieting group.

Associations between weight concern, dieting and mental distress in boys and girls, in the group with BSP overestimation Table 3

Boys Girls	95% CI	Lower Upper P value OR Lower Upper P value	13.287 20.969 <0.001 13.552 10.184 18.034 <0.001	12.205 19.366 <0.001 12.827 9.662 17.029 <0.001	5.275 8.788 <0.001 6.073 4.345 8.490 <0.001	16.886 25.148 <0.001 11.869 8.895 15.839 <0.001
		OR	Unnecessary weight concern, no dieting in normal weight/ 16.692 underweight (UC)	Unnecessary weight concern and dieting in normal weight/ 15.374 underweight (UD)	Weight concern and dieting in overweight/obese (HD) 6.809	Lack of weight concern, not dieting in overweight/obese (LC) 20.670

Reference group: Non-overweight/obese participants with no weight concern or dieting, with BSP accurate. BSP, body size perception; HD, healthy dieting group; LC, lack of weight concern group; UC, unnecessary weight

BMJ Open: first published as 10.1136/bmjopen-2020-045962 on 19 April 2022. Downloaded from http://bmjopen.bmj.com/ on August 21, 2023 by guest. Protected by copyright



underweight groups with UC and UD (in tables 2 and 3; higher odds for MD in UC and UD groups).

In both boys and girls, analyses based on BSP overestimation had even larger effects on the associations between all the various weight concern/dieting groups and MD. (table 3).

Interestingly, overweight/obese adolescents with weight concern and dieting had much lower odds for MD (HD group, OR: 6.8, 95% CI 5.3 to 8.8 and 6.1, 95% CI 4.3 to 8.5, boys and girls, respectively) compared with overweight/obese with LC and dieting (LC group, OR: 20.6, 95% CI 16.9 to 25.15 and 11.9, 95% CI 8.9 to 15.8, boys and girls, respectively) (see table 3). Similar association effects were observed in the associations between weight concern /dieting and MD in the normal weight/underweight groups (see results in the UC and UD groups compared with the reference group).

On the other hand, overweight/obese participants with weight concern and dieting (HD group, OR for MD: 6.81) had much lower OR for MD compared with overweight/obese participants with no weight concern or dieting (LC group, OR for MD: 20.61). Interestingly, our analyses revealed similar effects (table 2) or even higher odds (table 3) for MD among boys compared with girls.

DISCUSSION Principal findings

We found strong supporting evidence that being overweight/obese, having weight concern or body size overestimation are all associated with higher odds for MD. We also found supporting evidence that being overweight/obese, body size overestimation, having weight concern and reporting dieting were associated with relatively lower odds for MD in boys and girls. Contrary to our hypothesis that predicted higher risk of MD among girls due to more focus on thinness, we found that boys with BSP overestimation consistently showed greater increases risk than girls. These results were significant in our population, but the low number of participants in each group makes our results less generalisable.

Comparison with previous studies

Concern about being overweight in overweight individuals has been shown previously to be associated with poor mental health more strongly than the excess weight by itself. ²⁷ ²⁸ Both BSP and obesity levels have changed among adolescents over the past decades, although in a multinational study of longitudinal trends in the associations between body size misperception and dieting in adolescents, overweight did not change the dieting trends. ²⁹ Our findings supported this observation in both the overweight/obese and normal weight/underweight groups, providing more evidence as to the relative importance of cognitive aspects of overweight/obesity, that seem to by themselves, and independent of individual's BMI, associate with MD among adolescents.

While weight and height (BMI) are routinely measures and tracked throughout childhood and adolescence, no routine enquiries are made about adolescents' attitude towards their own weight or body size. This may lead to failure in early identification of vulnerable adolescents who harbour unnecessary concern about their own weight or body size. Likewise, UD may itself lead to adverse physical complications, and should be prevented.

In agreement with a previous report,³¹ we found BSP overestimation to be common in our study population. Since body size misperception does not seem to occur due to cognitive or perceptual failures,³²we propose that inaccuracy in BSP occur due to body-ideals.

As children transit to adolescence, their exposure to body-ideals increases in tandem with the increase in dieting behaviour. In the past few decades, divergent definitions of body-ideals have been emerging. While the obesity epidemic has shifted public perception towards normalisation of excess weight, the negative health consequences of obesity remain unchanged. On the other hand, desirability of thinness has risen. According to the CDT, divergent body-ideals may increase psychological discomfort, even among normal weight adolescents and can potentially cause MD, as shown in our study population.

Body size overestimation is associated with poorer mental health which can lead to UD that may, in turn, further jeopardise adolescents' physical well-being. 35-42 Due to this relationship, authors suggest that children and adolescents are asked about their attitudes towards their own body in routine follow-up examinations by paediatricians, community nurses or other health workers.

Compared with their female counterparts, adolescent boys who overestimated their body size quite consistently showed higher odds for MD. In line with previous findings, we found higher male vulnerability to MD across all weight concern/dieting groups. Since weight concern/dieting groups were defined based on BMI, the higher male vulnerability cannot be solely related to individuals' BMI. This higher male vulnerability could not be attributed to male societal body-ideals either, because male body-ideals are less focused on being overtly thin, and more on being muscular.

Being overweight/obese puts adolescents in a less favourable social position compared with their peers, and is in itself associated with poorer mental health among adolescents. The observed higher vulnerability to MD among adolescent boys who overestimate their body size, could be a simple reflection of a higher number of overweight/obese boys, that is, an issue of statistical strength. However, the increase in odds for MD was observed across all BMI groups in our population. On the other hand, the general increase in the population mean BMI has also normalised being obese among obese adolescents, which may in effect, lead to less stigma around being overweight/obese, since it becomes easier for the overweight to fit in with their peers. The same adolescents in a less favourable stigma around being overweight/obese, since it becomes easier for the overweight to fit in with their peers.



Like in previous studies,⁴⁸ the overweight/obese female study participants in our study tended to overestimate their weight and body size.

Dieting was far more prevalent among girls compared with boys in our population, and previous studies have also shown that more overweight girls, compared with boys, correctly identify themselves as 'too heavy'. ³⁴ Furthermore, dieting was shown to be negatively associated with MD in our population. ⁴⁹ Considering this, we conclude that higher vulnerability to MD among men who overestimate their body size, may be due to lack of a behavioural change such as dieting.

Strengths and limitations of this study

Our study was performed in a large population-based homogenous population of male and female adolescents, which made our results more generalisable.

Studies combining components of body-image and body dissatisfaction has shown clear methodological advantages in previous association studies between body-image and body dissatisfaction among female adults. ⁵⁰ We believe that grouping our study population into smaller but more units has been useful in making inferences as to which exposure variable seemed to contribute the greatest to MD.

The population stratification came however at the cost of having much smaller number of participants in some groups. Although results remained consistent and statistically significant across all groups in both genders. The smaller participant numbers in some groups came with the disadvantage of introducing bias in a regression model, and hence made it less possible to make conclusive remarks.

It should also be noted that because of the crosssectional design of our study, we were unable to make any conclusions on causality between exposures and outcome.

Application of the CDT framework to our findings has offered some theoretical explanation for why societal body-ideals seem to be of greater importance in body-image formation in adolescents. Similarly, CDT has offered some theoretical explanation for higher vulnerability for MD among boys who overestimate their body size.

Our results suggest that inconsistencies in the existing literature on adolescent obesity and its psychological comorbidities, may stem from biased methodological approaches that give greater importance to adolescents' BMI rather than their weight concern or BSP.²⁸

CONCLUSION

Our study points at a few important factors that were consistently associated with MD among our participants. Being overweight, having weight concern even if unnecessary increases the odds for MD among boys and girls. Body size overestimation seems to have a greater impact on MD related to weight concern and dieting among adolescents. Unexpectedly, we found that male adolescents who

overestimate their body size are at a particularly high risk for having MD compared with their female counterparts.

Since societal body-ideals seem to play a greater part in formation of body-image, interventions aimed at reducing the psychological burden of a negative body-image should also focus on changing the societal body-ideals to a set of attainable body-ideals that are population representative. Such changes in societal body-ideals may help adolescents to form a more accurate body-image, which may prevent UC or UD.

A more holistic exploratory approach towards adolescents' body-image and body-ideals, make for a more comprehensive assessment of developmental growth, and may help identify vulnerable adolescents, whom do not necessary meet the clinical thresholds of current diagnostic categories but nevertheless show higher odds for MD. A change of focus from normalisation of BMI to normalisation of different body size/shapes may improve mental well-being among adolescents with body-image dissatisfaction. Replication of our findings in clinical populations of adolescents with body-image dissatisfaction, may pave the way for improvement in the novel treatment techniques for disorders of feeding and eating, with more attention paid to sex differences in the descriptive phenomenology of weight and body perception.

Dieting seems to associate with better mental well-being in overweight and obese adolescents in our study, which may be a potential area for interventions aimed at promoting health and well-being. Since behavioural changes such as dieting often make fast and short-lived reduction in CD, it is imperative to encourage adolescents to reduce weight by offering them motivational support over longer follow-up periods, where end target is not solely a certain BMI, but overall health of individuals.

Acknowledgements The material described in this paper is original research and has not been previously published or submitted for publication elsewhere. Authors are indebted to Professor Turid Lingaas Holmen for her very insightful comments on earlier drafts of this manuscript.

Contributors FSS has conceived the idea, performed the analyses and drafted the manuscript. FSS and KK have contributed to interpretation of results and critical revision of the manuscript. FSS and KK have read and approved the final version of the manuscript before submission. Authors FSS and KK declare no conflict of interest or any competing financial interests.

Funding The Trøndelag Health Study (The HUNT Study) is collaboration between HUNT Research Centre (Department of Public Health and Nursing, Faculty of Medicine and Health Sciences, Norwegian University of Science and Technology (NTNU)), Nord-Trøndelag County Council and Central Norway Health Authority. This study was funded through a PhD scholarship by the Faculty of Medicine and Health Sciences, NTNU (Grant/Award number 2011/11215).

Competing interests None declared.

Patient and public involvement Patients and/or the public were not involved in the design, or conduct, or reporting, or dissemination plans of this research.

Patient consent for publication Not applicable.

Ethics approval The Young-HUNT Study was approved by the Norwegian Data Inspectorate. The present study was approved by the Regional and National Committees for Medical and Health Research Ethics (2009/740-2) as well as by the HUNT Data Access Committee. Participants gave informed consent to participate in the study before taking part.

Provenance and peer review Not commissioned; externally peer reviewed.



Data availability statement Data are available upon reasonable request. Data used in the current study are stored in the HUNT databank. In accordance with Norwegian Data Inspectorate, these data cannot be made publicly available. Data used from The HUNT Study in research projects will be made available upon written request to the HUNT Data Access Committee (hunt@medicine.ntnu.no). The HUNT data access information (available here: http://www.ntnu.edu/hunt/data) gives a detailed description of the policy regarding data availability.

Open access This is an open access article distributed in accordance with the Creative Commons Attribution Non Commercial (CC BY-NC 4.0) license, which permits others to distribute, remix, adapt, build upon this work non-commercially, and license their derivative works on different terms, provided the original work is properly cited, appropriate credit is given, any changes made indicated, and the use is non-commercial. See: http://creativecommons.org/licenses/by-nc/4.0/.

ORCID ID

Farzaneh Saeedzadeh Sardahaee http://orcid.org/0000-0002-7958-7785

REFERENCES

- 1 Sowers JR. Obesity as a cardiovascular risk factor. Am J Med 2003:115:37–41.
- 2 De Pergola G, Silvestris F. Obesity as a major risk factor for cancer. J Obes 2013;2013:1–11.
- 3 Brown T, Moore TH, Hooper L, et al. Interventions for preventing obesity in children. Cochrane Database Syst Rev 2019;7:CD001871.
- 4 Buscemi S, Marventano S, Castellano S, et al. Mistretta A: role of anthropometric factors, self-perception, and diet on weight misperception among young adolescents: a cross-sectional study. Eating and weight disorders: EWD, 2016.
- 5 Fan M, Jin Y, Khubchandani J. Overweight misperception among adolescents in the United States. J Pediatr Nurs 2014;29:536–46.
- 6 Saeedzadeh Sardahaee F, Holmen TL, Micali N, et al. Suicidal ideation in relation to disordered eating, body size and weight perception: a cross-sectional study of a Norwegian adolescent population: the HUNT study. BMJ Open 2019;9:e029809.
- 7 Haynos AF, Watts AW, Loth KA, et al. Factors predicting an escalation of restrictive eating during adolescence. J Adolesc Health 2016:59:391–6.
- 8 Higgins ET. Self-discrepancy: a theory relating self and affect. Psychol Rev 1987;94:319–40.
- 9 Fardouly J, Diedrichs PC, Vartanian LR, et al. Social comparisons on social media: the impact of Facebook on young women's body image concerns and mood. Body Image 2015;13:38–45.
- 10 Dorsey RR, Eberhardt MS, Ogden CL. Racial/Ethnic differences in weight perception. *Obesity* 2009;17:790–5.
- 11 Silverstein BPB, Purdue L. Some correlates of the then standard of physical attractiveness of women. *Int J Eat Disord* 1986;5:898–905.
- 12 Voelker DK, Reel JJ, Greenleaf C. Weight status and body image perceptions in adolescents: current perspectives. Adolesc Health Med Ther 2015;6:149–58.
- 13 Morris AM, Katzman DK. The impact of the media on eating disorders in children and adolescents. *Paediatr Child Health* 2003;8:287–9.
- 14 Carey RN, Donaghue N, Broderick P. Body image concern among Australian adolescent girls: the role of body comparisons with models and Peers. *Body Image* 2014;11:81–4.
- 15 Pope HG, Olivardia R, Borowiecki JJ, et al. The growing commercial value of the male body: a longitudinal survey of advertising in women's magazines. Psychother Psychosom 2001;70:189–92.
- 16 Greydanus DE, Agana M, Kamboj MK, et al. Pediatric obesity: current concepts. *Dis Mon* 2018;64:98–156.
- 17 Draycott S, Dabbs A. Cognitive dissonance. 1: an overview of the literature and its integration into theory and practice in clinical psychology. Br J Clin Psychol 1998;37:341–53.
- 18 Festinger L. Cognitive dissonance. Sci Am 1962;207:93-106.
- 19 Stice E, Shaw H, Marti CN. A meta-analytic review of eating disorder prevention programs: encouraging findings. *Annu Rev Clin Psychol* 2007;3:207–31.
- 20 Krokstad S, Langhammer A, Hveem K, et al. Cohort profile: the HUNT study, Norway. Int J Epidemiol 2013;42:968–77.
- 21 Holmen TL, Bratberg G, Krokstad S, et al. Cohort profile of the Young-HUNT study, Norway: a population-based study of adolescents. Int J Epidemiol 2014;43:536–44.
- 22 Strand BH, Dalgard OS, Tambs K, et al. Measuring the mental health status of the Norwegian population: a comparison of the instruments SCL-25, SCL-10, SCL-5 and MHI-5 (SF-36). Nord J Psychiatry 2003;57:113–8.

- 23 Tambs K, Moum T. How well can a few questionnaire items indicate anxiety and depression? Acta Psychiatr Scand 1993;87:364–7.
- 24 Cole TJ, Bellizzi MC, Flegal KM, et al. Establishing a standard definition for child overweight and obesity worldwide: international survey. BMJ 2000;320:1240–3.
- 25 Cole TJ, Flegal KM, Nicholls D, et al. Body mass index cut offs to define thinness in children and adolescents: international survey. BMJ 2007;335:194.
- 26 Bjornelv S. Eating- and weight problems in adolescents, the Young-HUNT study. Norway: Norwegian University of Science and Technology (NTNU), 2009.
- 27 Uchôa FNM, Uchôa NM, Daniele TMdaC, et al. Influence of the mass media and body Dissatisfaction on the risk in adolescents of developing eating disorders. Int J Environ Res Public Health 2019;16. doi:10.3390/ijerph16091508. [Epub ahead of print: 29 04 2019].
- 28 Atlantis E, Ball K. Association between weight perception and psychological distress. *Int J Obes* 2008;32:715–21.
- 29 Quick V, Nansel TR, Liu D, et al. Body size perception and weight control in youth: 9-year international trends from 24 countries. Int J Obes 2014;38:988–94.
- 30 ARKJS G. Nelson textbook of pediatrics vol. 2-Volume set 21st edition.
- 31 Challinor KL, Mond J, Stephen ID, et al. Body size and shape misperception and visual adaptation: an overview of an emerging research paradigm. J Int Med Res 2017;45:2001–8.
- 32 Barlett CP, Vowels CL, Saucier DA. Meta-Analyses of the Effects of Media Images on Men's Body-image Concerns. J Soc Clin Psychol 2008;27:279–310.
- 33 Smolak L. Body image in children and adolescents: where do we go from here? *Body Image* 2004;1:15–28.
- 34 Johnson F, Cooke L, Croker H, et al. Changing perceptions of weight in Great Britain: comparison of two population surveys. BMJ 2008;337:a494.
- 35 Dulloo AG, Jacquet J, Montani J-P, et al. How dieting makes the lean fatter: from a perspective of body composition autoregulation through adipostats and proteinstats awaiting discovery. Obes Rev 2015;16 Suppl 1:25–35.
- 36 Haslam D. Weight management in obesity past and present. Int J Clin Pract 2016;70:206–17.
- 37 de Witt Huberts JC, Evers C, de Ridder DTD. Double trouble: restrained eaters do not eat less and feel worse. *Psychol Health* 2013;28:686–700.
- 38 Neumark-Sztainer D, Wall M, Haines J, et al. Why does dieting predict weight gain in adolescents? findings from project EAT-II: a 5-year longitudinal study. J Am Diet Assoc 2007;107:448–55.
- 39 Neumark-Sztainer D, Wall M, Story M, et al. Dieting and unhealthy weight control behaviors during adolescence: associations with 10year changes in body mass index. J Adolesc Health 2012;50:80–6.
- 40 Viner RM, Cole TJ. Who changes body mass between adolescence and adulthood? factors predicting change in BMI between 16 year and 30 years in the 1970 British birth cohort. *Int J Obes* 2006;30:1368–74.
- 41 Field AE, Sonneville KR, Micali N, et al. Prospective association of common eating disorders and adverse outcomes. *Pediatrics* 2012;130:e289–95.
- 42 Eddy KT, Kim Y. Dieting to disordered restricting. *J Adolesc Health* 2016;59:369–70.
- 43 Dondzilo L, Rodgers RF, Turnbull G, et al. The importance of motivational orientation towards the muscular ideal versus the stigmatised burdensome body in male body dissatisfaction. Body Image 2019;31:81–7.
- 44 Blond A. Impacts of exposure to images of ideal bodies on male body dissatisfaction: a review. *Body Image* 2008;5:244–50.
- 45 Labre MP. Adolescent boys and the muscular male body ideal. J Adolesc Health 2002;30:233–42.
- 46 Hayward LE, Vartanian LR, Pinkus RT. Weight stigma predicts poorer psychological well-being through internalized weight bias and maladaptive coping responses. *Obesity* 2018;26:755–61.
- 47 Salcedo V, Gutiérrez-Fisac JL, Guallar-Castillón P, et al. Trends in overweight and misperceived overweight in Spain from 1987 to 2007. Int J Obes 2010;34:1759–65.
- 48 Jankauskiene R, Baceviciene M. Body image concerns and body weight overestimation do not promote healthy behaviour: evidence from adolescents in Lithuania. Int J Environ Res Public Health 2019;16:864.
- 49 Perlovsky L. A challenge to human evolution-cognitive dissonance. Front Psychol 2013;4:179.
- 50 Heider N, Spruyt A, De Houwer J. Implicit beliefs about ideal body image predict body image dissatisfaction. *Front Psychol* 2015:6:1402.