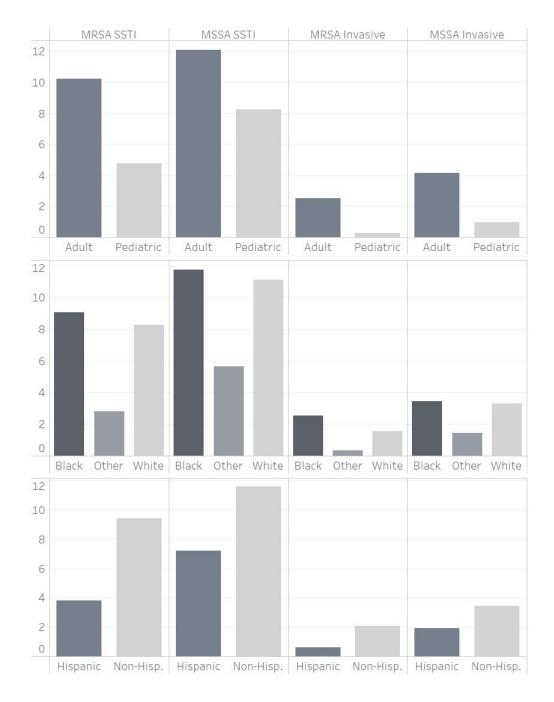
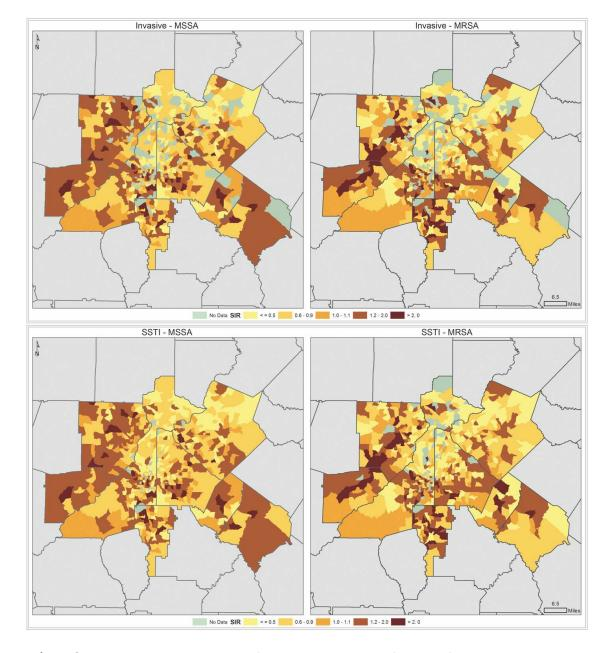


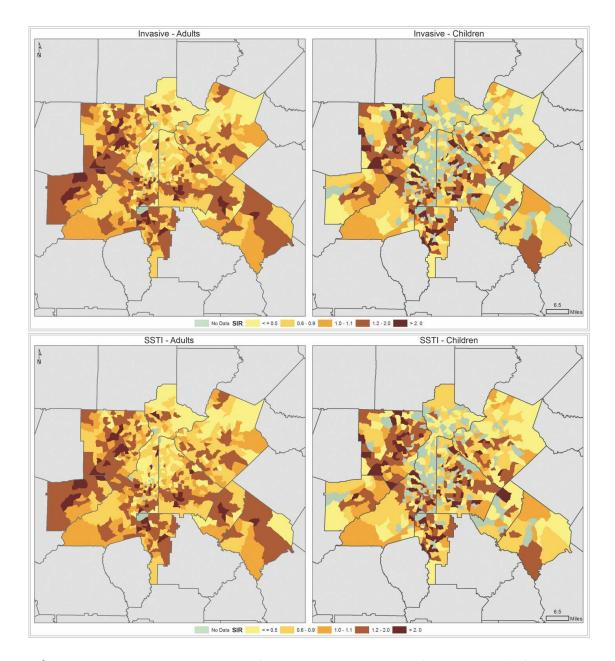
eFigure 1. Counties in Georgia Health District 3 contextualized in contiguous United States map.



eFigure 2. Crude incidence rates (per population of 100,000) of invasive and skin and soft tissue *S. aureus* infections by resistance to methicillin, stratified by age group, race, and ethnicity. Created with Tableau (version 9.1).



eFigure 3. Standardized incidence ratios of invasive and skin and soft tissue infections caused by *S. aureus* by methicillin-resistance standardized to overall HD3 infection-specific rate



eFigure 4. Standardized incidence ratios of pediatric and adult *S. aureus* (MRSA or MSSA) infections by infection type standardized to overall incidence of age group rate for infection type